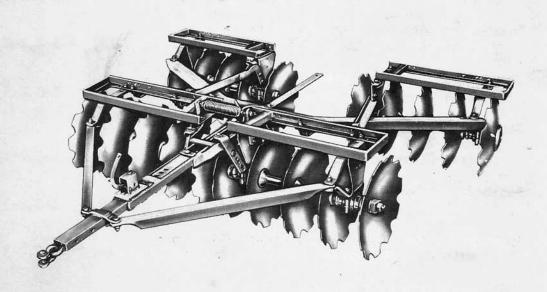
FORD PRIOR MODEL HARROWS 1947 - 1958

MASTER PARTS BOOK



DECEMBER, 1965

TRACTOR AND IMPLEMENT OPERATIONS (U.S.)

FORD TRACTOR DIVISION FORD MOTOR COMPANY

BIRMINGHAM, MICHIGAN

MODEL INDEX

Model No.	Description	Group No.
11-1	Dearborn Single Disc Harrow, Series "A" (Lift Type) 10' with 20 - 16" Discs (1947-48)	1-1,2-1,3-1
11-2	Dearborn Single Disc Harrow, Series "A" (Lift Type) 10' with 20 - 18" Discs (1947-48)	1-1,2-1,3-1
11-3	Dearborn Single Disc Harrow, Series "A" (Lift Type) 12" with 24 - 16" Discs (1948)	1-1,2-1,3-1
11-5	Dearborn Tandem Disc Harrow, Series "B" 6' with 20-16" Discs - 7-1/4" Spacing (1947-49)	1-2,2-2,3-2
11-6	Dearborn Tandem Disc Harrow Series "B" 7' with 24 - 16" Discs - 7-1/4" Spacing . (1947-50)	1-2,2-2,3-2
11-7	Dearborn Tandem Disc Harrow Series "B" 6' with 20 - 18" Discs - 7-1/4" Spacing . (1948-49)	1-2,2-2,3-2
11-8	Dearborn Tandem Disc Harrow, Series "B" 7' with 24 - 18" Discs - 7-1/4" Spacing . (1947-48)	1-2,2-2,3-2
11-12	Dearborn Tandem Disc Harrow, Series "C" 5' with 20 - 18" Discs - 6-1/2" Spacing . (1947-49)	1-3,2-3,3-3
11-12B	Dearborn Tandem Disc Harrow, Series "C" 5' with 20 - 18" Discs - 6-1/2" Spacing with Notched Discs on Front Gangs (1949-50)	1-3,2-3,3-3
11-13	Dearborn Tandem Disc Harrow, Series "C" 6' with 24 - 16" Discs - 6-1/2" Spacing . (1947-49)	1-3,2-3,3-3
11-14	Dearborn Tandem Disc Harrow, Series "C" 6' with 24 - 18" Discs - 6-1/2" Spacing . (1947-49)	1-3,2-3,3-3
11-15	Dearborn Tandem Disc Harrow, Series "C" 7' with 28 - 16" Discs- 6-1/2" Spacing . (1947-49)	1-3,2-3,3-3
11-34	Dearborn Reversible Bush and Bog Harrow (Lift Type) 20' Notched Disc (1948-53)	1-9,2-8
11-36	Dearborn Reversible Bush and Bog Harrow (Lift Type) 22" Notched Disc (1948-53)	1-9,2-8
11-59	Dearborn Tandem Disc Harrow, Series "D" (Lift Type) 6' with 20 - 16" Discs (1948-50)	1-4,2-4,3-3
11-60	Dearborn Tandem Disc Harrow, Series "D" (Lift Type) 6' with 20 - 18" Discs (1948-50)	1-4,2-4,3-3

Model No.	Description	Group No.
11-60B	Dearborn Tandem Disc Harrow, Series "D" (Lift Type) 6' with 20 - 18" Discs with Notched Discs on Front Gangs (1949-50)	1-4,2-4,3-3
11-61	Dearborn Tandem Disc Harrow, Series "D" (Lift Type) 7' with 24 - 16" Discs (1948-50)	1-4,2-4,3-3
11-62	Dearborn Tandem Disc Harrow, Series "D" (Lift Type) 7' with 24 - 18" Discs (1948-49)	1-4,2-4,3-3
11-63	Dearborn Tandem Disc Harrow, (Lift Type) 6' with 20 - 16" Discs (1948)	1-4,2-4,3-3
11-85	Dearborn Tandem Disc Harrow, Series "E" (Lift Type) 6' with 20 - 16" Discs - 7-1/4" Spacing - Less Scrapers (1950-52)	1-5,2-5A,3-4
11-86	Dearborn Tandem Disc Harrow, Series "E" (Lift Type) 6' with 20 - 18" Discs - 7-1/4" Spacing - Less Scrapers (1950-52)	1-5,2-5A;3-4
11-87	Dearborn Tandem Disc Harrow, Series "E" (Lift Type) 7' with 24 - 16" Discs - 7-1/4" Spacing - Less Scrapers (1950-52)	1-5,2-5A,3-4
11-88	Ford Tandem Disc Harrow, Series "F", with Ford Tractor Hitch, 6' with 20 - 16" Discs - Less Scrapers (1950-58)	1-6,2-6,3-4
11-89	Ford Tandem Disc Harrow, Series "F", with Ford Tractor Hitch, 6' with 20 - 18" Discs - Less Scrapers (1950-58)	1-6,2-6,3-4
11-90	Ford Tandem Disc Harrow, Series "F", with Ford Tractor Hitch, 7' with 24 - 16" Discs - Less Scrapers	1-6,2-6,3-4
11-93	Dearborn Tandem Disc Harrow, Series "E" (Lift Type) 6' with 20 - 18" Discs - 7-1/4" Spacing with Notched Discs on Front Gangs - Less Scrapers	1-5,2-5A,3-4
11-98	Dearborn Tandem Disc Harrow, Series "E" (Lift Type) 5' with 16 - 18" Discs - 7-1/4" Spacing - Less Scrapers (1950-52)	1-5,2-5A,3-4

Model No.	<u>Description</u>	Group No.
11-99	Dearborn Tandem Disc Harrow, Series "E" (Lift Type) 5' with 16 - 18" Discs - 7-1/4" Spacing with Notched Discs on Front Gangs - Less Scrapers (1950-52)	1-5,2-5A,3-L
11-102	Dearborn Tandem Disc Harrow, Series "E" (Lift Type) 5' with 16 - 20" Discs - 7-1/4" Spacing with Notched Discs on Front Gangs - Less Scrapers (1950-52)	1-5,2-5A,3-4
11-105	Ford Tandem Disc Harrow, Series "F", with Ford Tractor Hitch, 6' with 20 - 18" Discs - Less Scrapers with Notched Discs on Front Gangs	1-6,2-6,3-4
11-108	Scraper Set for 5' Harrow (For use on Series "E" & "F"	3-4
11-112	Ford Tandem Disc Harrow, Series "F" with Universal Hitch, 6' with 20 - 16" Discs - Less Scrapers	1-6,2-6,3-4
11-113	Ford Tandem Disc Harrow, Series "F" with Universal Hitch, 6' with 20 - 18" Discs - Less Scrapers(1950-58)	1-6,2-6,3-4
11-114	Ford Tandem Disc Harrow, Series "F" with Universal Hitch, 7' with 24 - 16" Discs - Less Scrapers(1950-58)	1-6,2-6,3-4
1:1-11:6	Ford Tandem Disc Harrow, Series "F" with Universal Hitch, 6' with 20 - 18" Discs, - Less Scrapers with Notched Discs on Front Gangs (1950-58)	1-6,2-6,3-4
11-118	Harrow Hitch (Universal) (Series "F") (1950-58)	1-6
L11-120	Dearborn Bush and Bog Harrow (Lift Type) 8 - 20" Notched Discs - Less Scrapers(1951)	1-10A,2-9A
L11-122	Dearborn Bush and Bog Harrow (Lift Type) 8 - 22" Notched Discs - Less Scrapers(1951)	1-10A,2-9A
L11-124	Dearborn Bush and Bog Harrow (Lift Type) 8 - 24" Notched Discs - Less Scrapers(1951)	1-10A,2-9A
11-125	Dearborn Bush and Bog Harrow (Lift Type) 8 - 20" Notched Discs - Less Scrapers(1951-53)	1-10A,2-10
11–126	Dearborn Bush and Bog Harrow (Lift Type) 8 - 22" Notched Discs - Less Scrapers(1951-53)	1-10A,2-10

Model No.	Description	Group No.
11-127	Dearborn Bush and Bog Harrow (Lift Type) 8 - 24" Notched Discs - Less Scrapers (1951-53)	1-10A,2-10
11-132	Ford Tandem Disc Harrow, Series "E" (Lift Type) 5' with 16-18" Discs - 7-1/4" Spacing with Angle Adjustment - Less Scrapers (1952-58)	1-5,2-5,3-4
11-133	Ford Tandem Disc Harrow, Series "E" (Lift Type) 5' with 16-18" Discs - 7-1/4" Spacing with Notched Discs on Front Gangs and Angle Adjust- ment - Less Scrapers (1952-58)	1-5,2-5,3-4
11-134	Ford Tandem Disc Harrow, Series "E" (Lift Type) 5' with 16-20" Discs - 7-1/4" Spacing with Notched Discs on Front Gangs and Angle Adjust- ment - Less Scrapers (1952-58)	1-5,2-5,3-4
11-135	Dearborn Fold-Over Disc Harrow (Lift Type) Front Gangs w/8-20" Notched Discs - 9" Spacing Rr Gangs w/10-18" Notched Discs - 7-1/4" Spacing (1952-53)	1-11A,2-6, 2-9A,3-5
11-136	Scraper Set (For use on Models 11-135 & 11-139) (1953-55)	3-5
11-139	Dearborn Fold-Over Disc Harrow (Lift Type) Front Gangs w/8-20" Notched Discs - 9" Spacing Rr Gangs w/10-18" Notched Discs, 7-1/4" Spacing (1953-55)	1-11A,2-6, 2-9A,3-5
11-140	Dearborn Reversible Bush and Bog Harrow (Lift Type) with 8-20" Notched Discs (1953-57)	1-9,2-8
11-141	Dearborn Reversible Bush and Bog Harrow (Lift Type) with 8-22" Notched Discs (1953-57)	1-9,2-8
11-142	Dearborn Reversible Bush and Bog Harrow (Lift Type) with 8-24" Notched Discs (1953-57)	1-9,2-8
11-143	Dearborn Adjusto-Flex Tandem Disc Harrow, Series "G" (Lift Type) 6' with 20-16" Discs - 7-1/4" Spacing Less Scrapers (1954-55)	1-7,2-5A,3-3
11-144	Dearborn Adjusto-Flex Tandem Disc Harrow, Series "G" (Lift Type) 6' with 20-18" Discs - 7-1/4" Spacing Less Scrapers (1954-55)	1-7,2-5A,3-3

<u>Description</u>	Group No.
Dearborn Adjusto-Flex Tandem Disc Harrow, Series "G" (Lift Type) 6' with 20-18" Discs - 7-1/4" Spacing - with Notched Discs on Front Gangs - Less Scrapers (1954-55)	1-7,2-5A,3-3
Dearborn Adjusto-Flex Tandem Disc Harrow, Series "G" (Lift Type) 7' with 24-16" Discs - 7-1/4" Spacing - Less Scrapers (1954-55)	1-7,2-5A,3-3
Dearborn Adjusto-Flex Tandem Disc Harrow, Series "G" (Lift Type) 7! with 24-18" Discs - 7-1/4" Spacing - Less Scrapers 1954-55)	1-7,2-5A,3-3
Dearborn Adjusto-Flex Tandem Disc Harrow, Series "G" (Lift Type) 7' with 24-18" Discs - 7-1/4" Spacing - with Notched Discs on Front Gangs - Less Scrapers (1954-55)	1-7,2-5A,3-3
Scraper Set for 6' Harrows (Series "G") (1954-55)	3-3
Scraper Set for 7' Harrows (Series "G") (1954-55)	3-3
Dearborn Fold-Over Disc Harrow (Lift Type) with 16-20" Notched Discs - 9" Spacing . (1954-55)	1-114,2-94,3-5
Scraper Set (For Use on Model 11-151) (1954-55)	3-5
EEL TYPE TANDEM DISC HARROWS, SERIES "H" (1954-56)	
Description	Group No.
9' with 16" Plain Discs 9' with 18" Plain Discs 9' with 20" Plain Discs 9' with 20" Discs - Notched Discs on Front Gangs 9' with 20" Discs - Notched Discs on Front Gangs 10' with 16" Plain Discs 10' with 18" Plain Discs 10' with 20" Plain Discs 10' with 18" Discs - Notched Discs on Front Gangs 10' with 20" Discs - Notched Discs on Front Gangs 11' with 16" Plain Discs 11' with 16" Plain Discs 11' with 18" Plain Discs 11' with 18" Discs - Notched Discs on Front Gangs 11' with 18" Discs - Notched Discs on Front Gangs 11' with 18" Discs - Notched Discs on Front Gangs 11' with 20" Discs - Notched Discs on Front Gangs	1-8,2-7,3-3 1-8,2-7,3-3 1-8,2-7,3-3 1-8,2-7,3-3 1-8,2-7,3-3 1-8,2-7,3-3 1-8,2-7,3-3 1-8,2-7,3-3 1-8,2-7,3-3 1-8,2-7,3-3 1-8,2-7,3-3 1-8,2-7,3-3 1-8,2-7,3-3 1-8,2-7,3-3
	Dearborn Adjusto-Flex Tandem Disc Harrow, Series "G" (Lift Type) 6' with 20-18" Discs - 7-1/4" Spacing - with Notched Discs on Front Gangs - Less Scrapers

MODEL INDEX (Cont'd)

DEARBORN FOLD-OVER DISC HARROWS-LIFT TYPE-(1955-57)

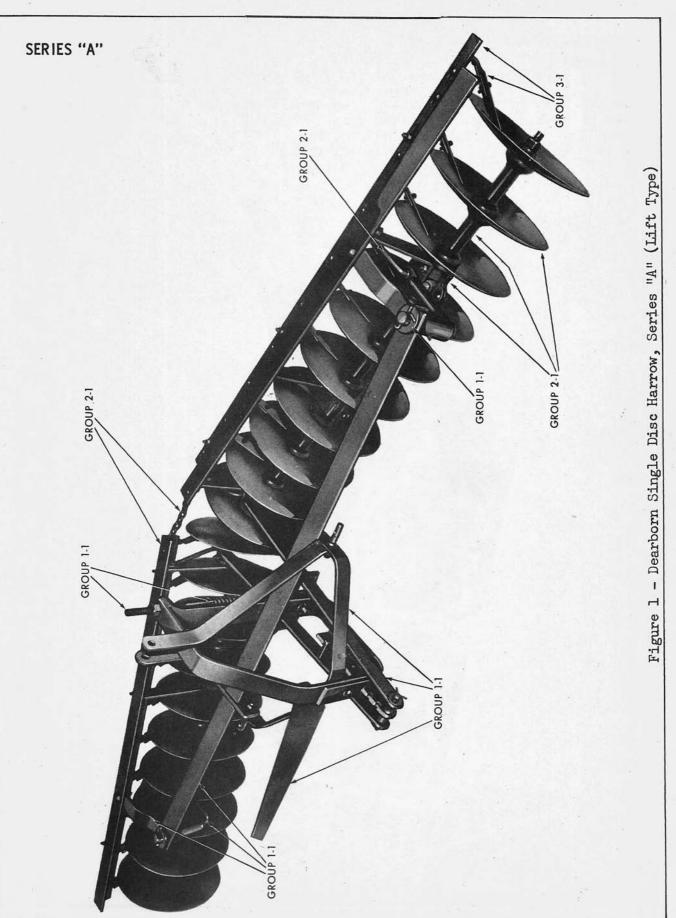
	DEVUDOUM LOTD-OAEV DISC HAVYOMS-TILL IILE-(TASS-24)	
Model No.	Description	Group No.
11-212 11-213 11-214 11-215 11-216 11-217 11-218 11-219 11-220	67, 6-1/4 Ft. (Frt - 8-20" Discs & Rr - 10-18" Discs) 67, 6-1/4 Ft. (Frt & Rr 16-20" Discs) 89, 7-1/2 Ft. (Frt - 10-20" Discs & Rr 12-18" Discs) FMD,7-1/2 Ft. (Frt - 10-20" Discs & Rr 12-18" Discs) FMD,7-1/2 Ft. (Frt & Rr 20-20" Discs) Scraper Set (For use W/Model 11-212) Scraper Set (For use W/Models 11-213) Scraper Set (For use W/Models 11-214, 215) Scraper Set (For use W.Model 11-216)	1-11B,2-9B 1-11B,2-9B 1-11B,2-9B 1-11B,2-9B 1-11B,2-9B 3-6 3-6 3-6 3-6 3-6
	DEARBORN BUSH AND BOG HARROWS LIFT TYPE (1955-57)	
11-221 11-222 11-223	7-1/2 Ft., W/10 - 20" Notched Discs, 9" Spacing 7-1/2 Ft., W/10 - 22" Notched Discs, 9" Spacing 7-1/2 Ft., W/10 - 24" Notched Discs, 9" Spacing	1-10B,2-9C 1-10B,2-9C 1-10B,2-9C
	ACCESSORIES	

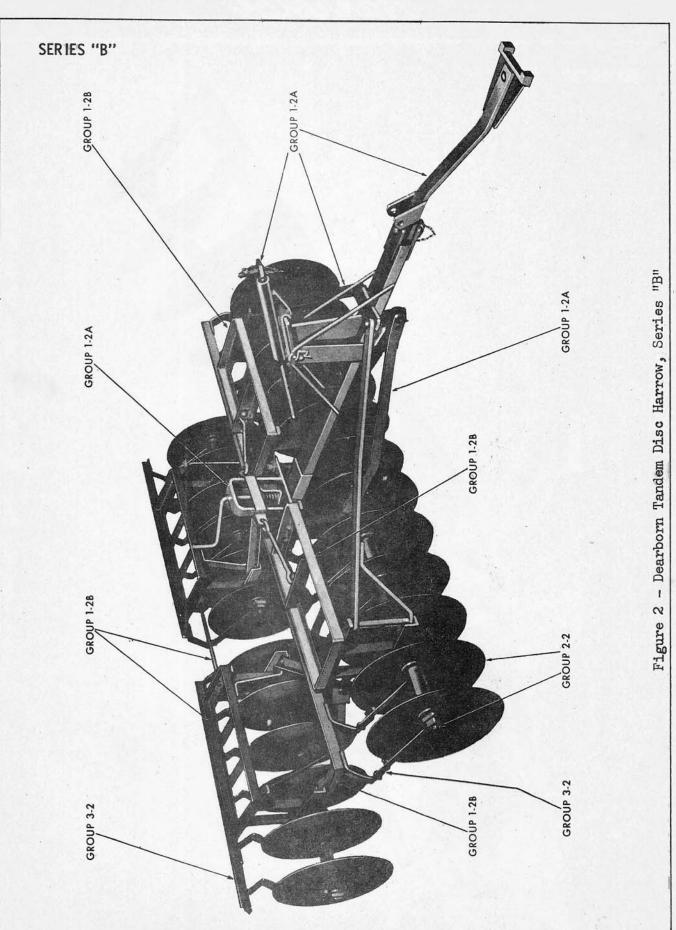
	Harrow Hitch (Ford Tractor)(Series "F")	(1950-63)	1-6A
	Hydraulic Lift Jack (Series "H")	(1954-63)	1-8
110329	Ratcheting Lift Jack (Series "H")	(1963-)	1-8

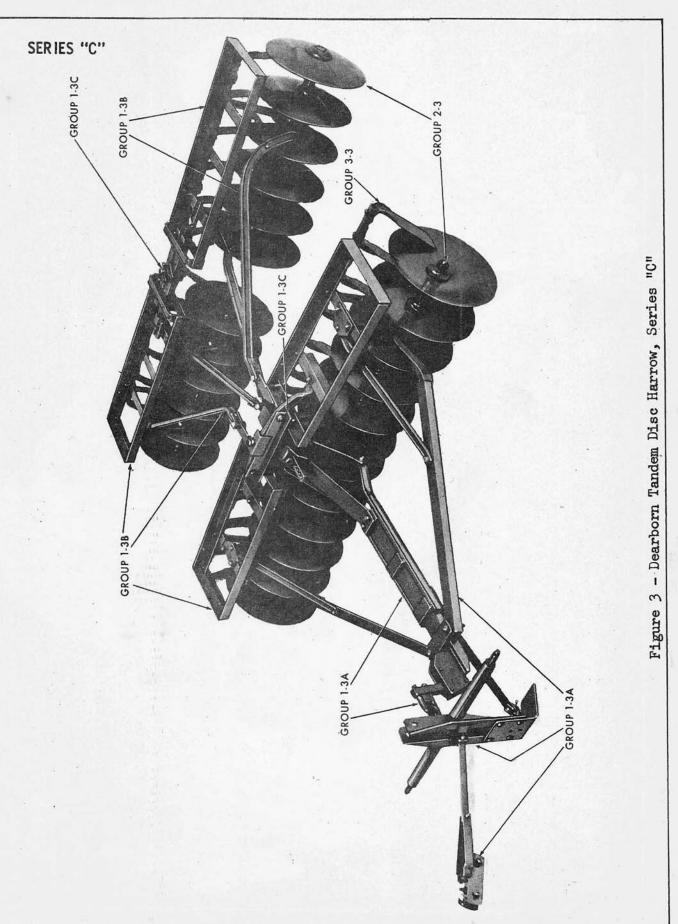
GROUP INDEX (Cont'd)

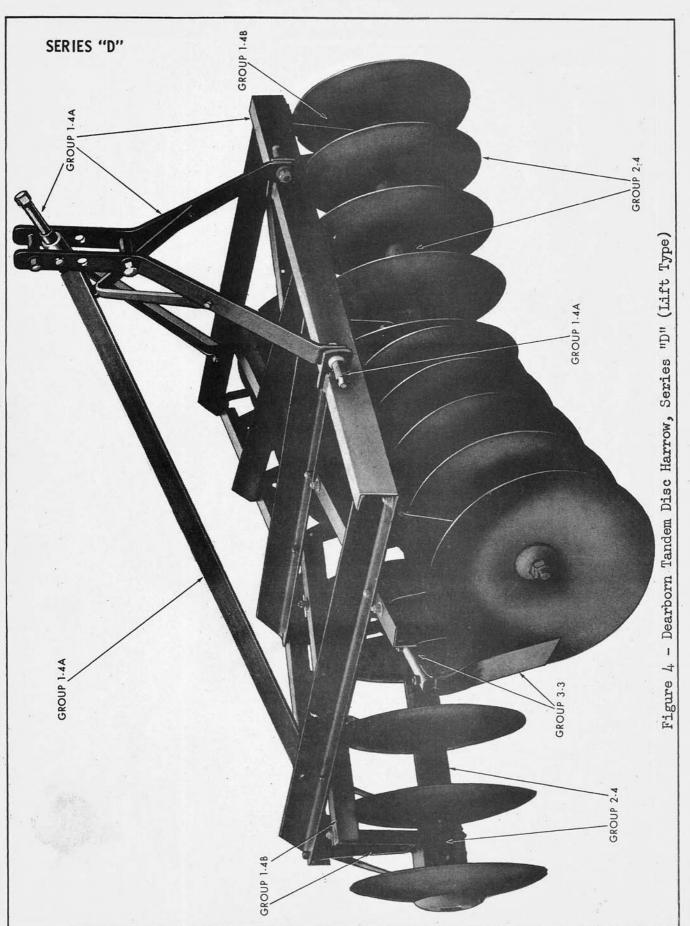
Group No.	Name	Page No.
1-1	Frame Assembly Somice MAII	07
1-2A	Frame Assembly - Series "A"	21
1-2B	Hitch & Lever Angling Assemblies-Series "B"	23
1-3A	Gang Frame Assemblies - Series "B"	25
1-3B	Pull Frame Assembly - Series "C"	27
1-3C	Weight Box Assemblies - Series "C"	28
1-4A	Snubber Assemblies - Series "C"	31
1-4A 1-4B	Lift Frame Assembly - Series "D"	33
1-5	Gang Frame Assembly - Series "D"	34
1-6A	Frame Assembly - Series "E"	37
1-6B	Pull Frame & Hitch Assemblies - Series "F"	39
1-7	Weight Box Assemblies - Series "F"	43
1-8	Frame Assembly - Series "G"	45
1-9	Frame & Wheel Assembly - Series "H"	49
1-10A	Frame Assembly - Models 11-34, 36, 140, 141 & 142	51
I-IOA	Frame Assembly - Models L11-120, 122, 124, 11-125 126 & 127	52
1-10B	Frame Assembly - Models 11-221, 222 & 223	53
1-11A	Frame Assembly - Models 11-135, 139 & 151	54
1-11B	Frame Assembly - Models 11-212 thru 216	55
2-1	Disc & Bearing Assembly (Series "A")	58
2-2	Disc & Bearing Assembly (Series "B")	59
2-3	Disc & Bearing Assembly (Series "C")	60
2-4	Disc & Bearing Assembly (Series "D")	62
2-5A	Disc & Bearing Assembly (Series "E" and "G")	63
2-5B	Disc & Bearing Assembly - New Style (Series "E")	64
2–6	Disc & Bearing Assembly (Series "F")	
	(Rear Gangs for 11-135 & 11-139)	65
2-7	Disc & Bearing Assembly (Series "H")	66
2–8	Disc & Bearing Assembly (Reversible Bush and Bog	
	Models 11-34, 36, 140, 141, 142)	67
2-9A	Disc & Bearing Assembly (11-151, L11-120, 122,	
0.00	124) (Front Gangs for 11-135, 139)	68
2-9B	Disc & Bearing Assembly (11-212 thru 216)	69
2-90	Disc & Bearing Assembly (11-221 thru 223)	70
2-10	Disc & Bearing Assembly (11-125, 126, 127)	71
3-1	Scraper Assembly (Series "A")	72
3-2	Scraper Assembly (Series "B")	73
3-3	Scraper Assemblies (Series "C", "D", "G", "H").	74
3-4	Scraper Sets (11-108)	mr
2 5	(For Use on Series "E" & "F")	75
3-5	Scraper Sets (11-136 & 151)	. 776
2 6	(For Use on Models 11-135, 139 & 151)	76
3–6	Scraper Sets (11-217 thru 220)	nn
L	(For Use on Models 11-212 thru 216)	77
4	Disc Reference Chart	78
	Numerical Index	79

The abbreviation "NLS" used throughout this Catalog stands for "No Longer Serviced".










PA-5351-D

www.ntrallorclub.com

December, 1965



PA-5351-D

www.ntractorclub.com

December, 1965


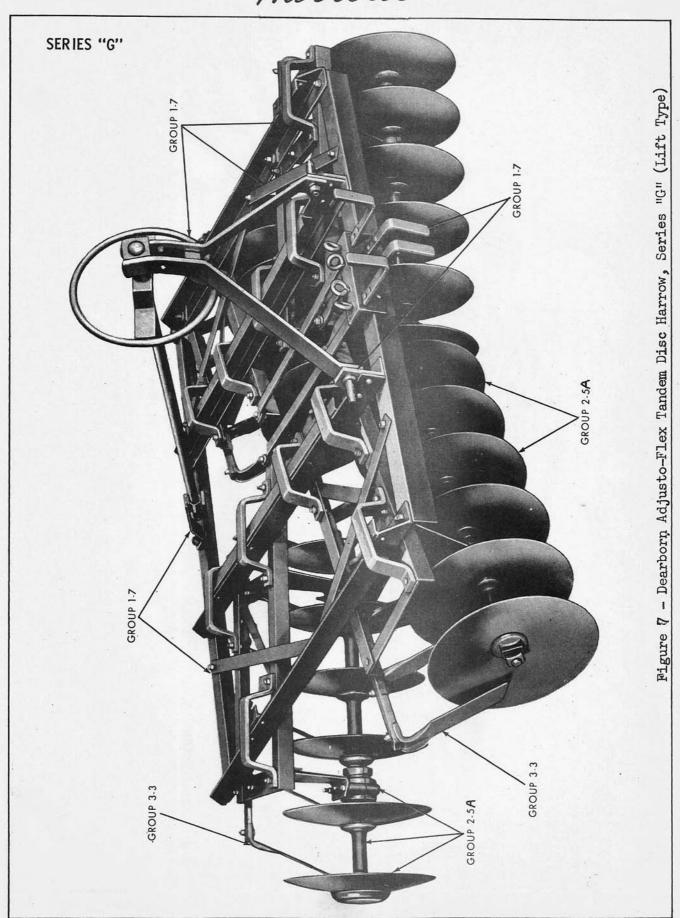
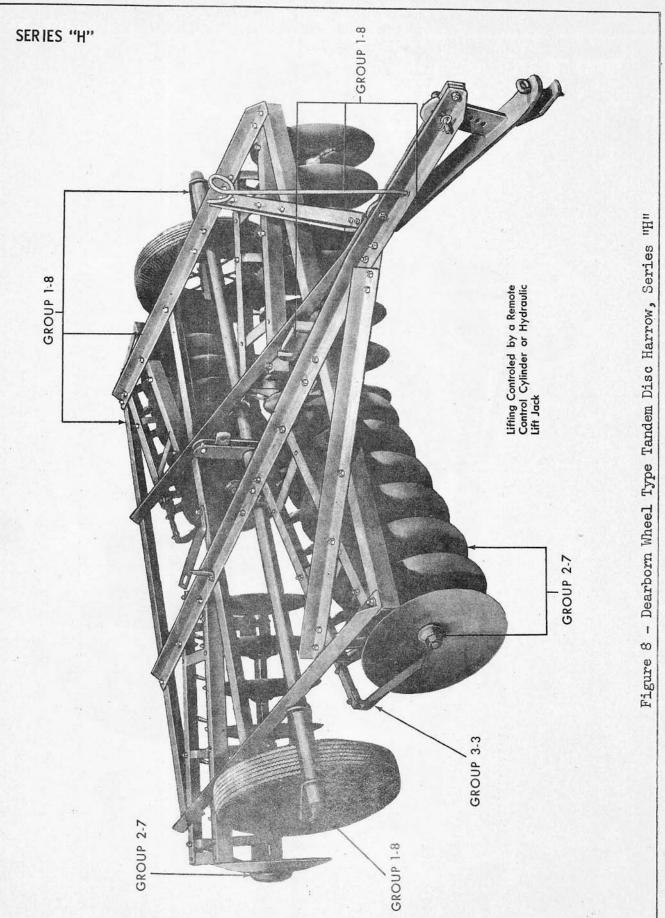


Figure 6 - Ford Tandem Disc Harrow, Series "F" (Pull Type)



BA-5351-D

13 www.ntractorclub.com



REVERSIBLE BUSH AND BOG





Figure 9 - Dearborn Reversible Bush and Bog Harrow (Lift Type)

www.ntractorclub.com

MODELS 11-140,141 & 142

GROUP 2-8



PA-5351-D

www.ntractorclub.com


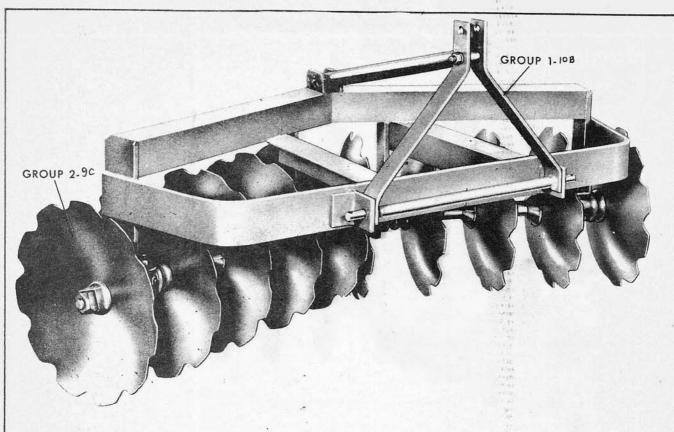


Figure 11 - Dearborn Fold-Over Disc Harrow



Bush and Bog Harrow

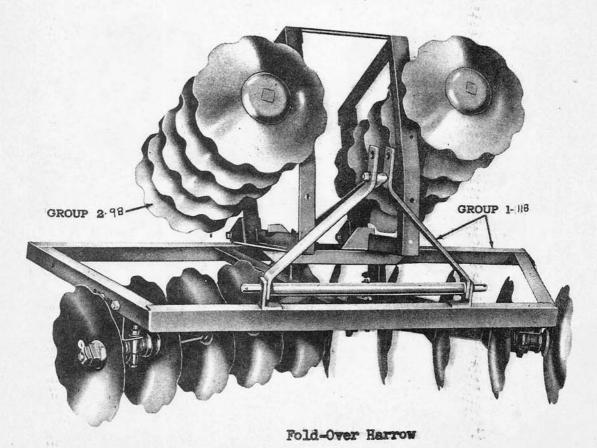
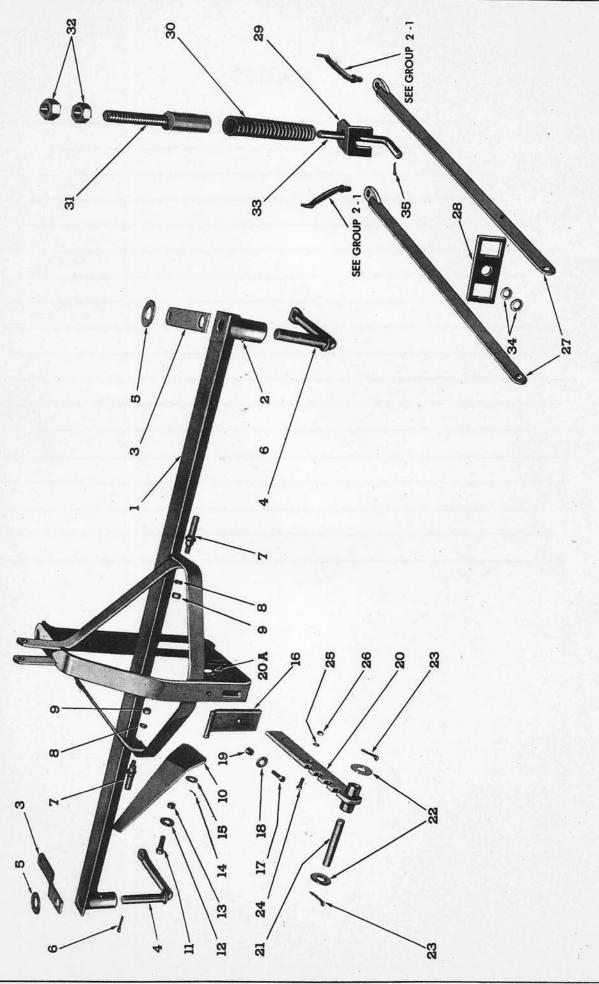
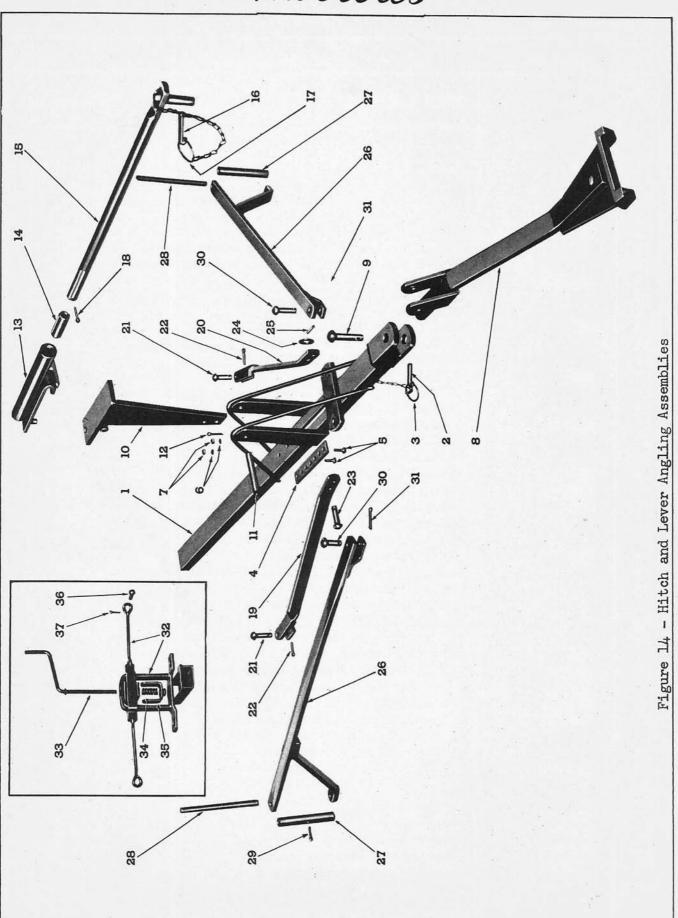


Figure 12 - Bush & Bog and Fold-Over Harrow

www.ntractorclub.com



		7100000	
FIG.	PART NO.	NAME AND DESCRIPTION	QTY. REQ.
13		GROUP 1-1 - LIFT FRAME ASSEMBLY (Models 11-1, 2 and 3) Series "A" (Lift Type) Single Disc	
1	NLS	FRAME, Lift (WA)	1
2 3	NLS NT S	FITTING, Lube, 5/16" x 3/4" Str. Dr	2 2 2
3 4 5 6 7 8 9	NLS	DRAWBAR, Outer	2
7 8	103880	PIN, Link LOCKWASHER, 5/8") Link Pin to Lift Frame NUT, 5/8" - 18 Hex)	2 2
9 10 11	NLS	ARM, Center Drawbar Lever	1
12 13	NLS	BOLT, 5/8" - 11 x 2" Hex Hd) Center Drawbar Lever WASHER, 5/8" Flat (U.S.) Arm to Lift Frame BUSHING	1
14 15		COTTER PIN, 1/8" x 1")Lever Arm to Drawbar Lock WASHER, 1/2" Flat (U.S.))	1
16	110016	BOLT, 7/16" - 14 x 1-3/4" Hex Hd) Drawbar Lock	1
18 19 20 20A	NLS 110514 NLS	WASHER, 7/16" Flat (U.S.)) to Lift BUSHING, 3/4" O.D. x .482" I.D. x 9/16") Frame . RACK, Drawbar (WA)	1 1 1
21 22 23 24 25	NLS	PIN, 3/4" x 5-1/4" WASHER, 3/4" Flat (U.S.)) Drawbar Rack COTTER PIN, 1/4" x 2" BOLT, 3/8" - 16 x 1" Hex Hd) LOCKWASHER, 3/8" Drawbar Rack Stop	2
26 27 28 29 30 31	NLS 110021 110020 110026 110023	NUT, 3/8" - 16 Hex DRAWBAR, Center PLATE, Center Drawbar Guide SEAT, Spring SPRING, Adjusting BOLT ASSEMBLY, Adjusting Spring Consists of Bolt and Sleeve plus:	2 1 1 1 1 1
32 33 34 35	110022	NUT, 7/8" - 9 Heavy Hex	2 1 2 1
	NLS *** NLS *** NLS *** 113713	PIN, King SPACER, King Pin End SPACER, King Pin Center DECAL, "Dearborn" (2-1/8" x ll" Horizontal)	1 1 1 1
		**For use on units prior to Serial No. 2517	



PA-5351-D

v.ntractorclub:com

		7100000	
FIG.	PART NO.	NAME AND DESCRIPTION	QTY. REQ.
14			
		GROUP 1-2A - HITCH AND LEVER ANGLING ASSEMBLIES (Models 11-5 thru 8) Series "B"	
1	NLS	TONGUE, Hitch, (WA)	1
2	@	PIN, Linch) Tongue to Tractor	1
3 4 5 6	NLS	RING, Linch Pin Locking) STOP, Angling Lever	1
7		LOCKWASHER, 3/8") Stop to Tongue NUT, 3/8" - 24 Hex	2
8 9	110247 112459	PIN, 3/4" x 3-1/2" Drilled Button Hd Rivet -	1
70	NT C	Hitch to Tongue	1
10	NLS NLS	LEVER, Angling (WA)	1
12	MIA	PIN, 5/8" x 4-1/2" Hd Less Str Drld) Lever to Hitch	2
13	110272	PLATE and TUBE ASSEMBLY, Booster	1
14	110099	Consists of Plate and Tube plus: BEARING, Oilite	2
15	110101	BAR and CHAIN. Control (WA)	ı
16	@	PIN, Linch RING, Linch Pin Locking) COTTER PIN 3/164 x 1-1/24 - Control Bar Ston	1
18		COTITUE TIN, J/IO X I-I/2" - CONGIOL DAT DOOP	1
19	NLS	DRAFT BAR, RH, Inside (WA)	1
20 21	NLS	DRAFT BAR, LH, Inside (WA)	1
22 23		PIN, 5/8" x 2-1/4" Rd Hd Drilled Bar to Angle COTTER PIN, 1/4" x 1-1/2" PIN, 5/8" x 2-3/8" Rd Hd Drilled Bar to Lever WASHER, 5/8" Flat (U.S.) Bar to Lever	2
24		WASHER, 5/8" Flat (U.S.) Bar to Lever	1
25 26	NLS	COTTER PIN, 1/4" x 1-1/2") DRAFT BAR, Outside (WA)	2
27	NLS	SPACER, 3/4" x 6-3/4" Std. Pipe)	
28 29	112382	PIN, 5/8" x 9-1/2") Bar to Angle COTTER PIN, 3/16" x 1-1/2")	2
30 31		PIN, 5/8" x 2-1/4" Rd Hd Drilled) Bar to Tongue COTTER PIN, 1/4" x 1-1/2"	2
32	110121	FRAME, Front Gang Leveling (WA)	1
33	110229	CRANK, Adjusting	1
34	NLS	SPRING, Leveling	1
35 36	110132	PIN, 5/8" x 1-3/4" Rd Hd Drilled) Frame to Weight Box	
37		COTTER PIN, 1/4" x 1-1/2") Frame to Weight Box	2
-	113713	DECAL, "Dearborn" (2-1/8" x 11" Horizontal)	1
		@Replaced by 2N-608 Linch Pin & Ring Assembly	

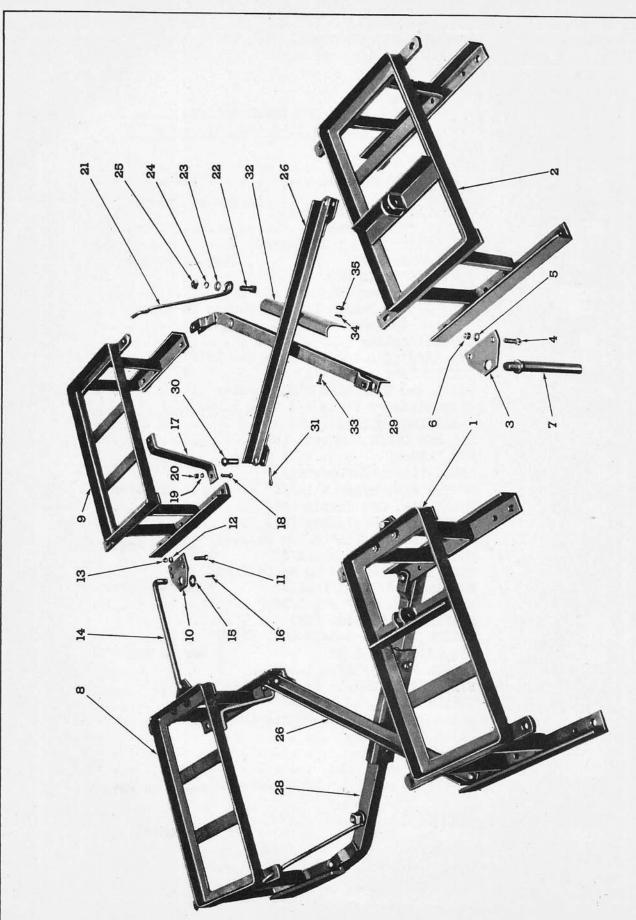


Figure 15 - Gang Frame Assemblies

FIG.	PART NO.	NAME AND DESCRIPTION	QTY. REQ.
15		GROUP 1-2B - GANG FRAME ASSEMBLIES (Models 11-5, 6, 7 & 8) Series "B"	
1 2 3 4 5 6	NLS NLS 110154	FRAME, Front Right (WA) FRAME, Front Left (WA) PLATE, Spindle BOLT, 7/16" - 20 x 1-1/2" Hex Hd) LOCKWASHER, 7/16" NUT, 7/16" - 20 Hex) Plate to Frame	1 1 2 4
7 8 9 10 11 12	110223 NLS NLS 110184	SPINDLE, Front Gang FRAME, Rear Right (WA) FRAME, Rear Left (WA) PLATE, Swivel BOLT, 7/16" - 20 x 1-1/2" Hex Hd) LOCKWASHER, 7/16" NUT, 7/16" - 20 Hex	2 1 1 2 4
13 14 15	110226	NUT, 7/16" - 20 Hex ROD, Rear Gang Tie WASHER, 3/4" Flat (U.S.) Tie Rod to Swivel Plate COTTER PIN, 1/4" x 1-1/2"	1 2
16 17 18 19	NLS	BRACE, Frame BOLT, 7/16" - 20 x 1-1/4" Hex Hd)	2 4
20 21 22 23 24	110227	LOCKWASHER, 7/16" NUT, 7/16" - 20 Hex ROD, Support BOLT, 5/8" - 18 x 1-3/4" Hex Hd) WASHER, 5/8" Flat (U.S.) LOCKWASHER, 5/8" Rod to Drawbar Rod to Drawbar	2
25 26 28 29 30 31	110134 110255 NLS	NUT, 5/8" - 18 Hex DRAWBAR, Cross, Upper Right & Left (WA) DRAWBAR, Cross, Lower Right (WA) DRAWBAR, Cross, Lower Left (WA) PIN, 5/8" x 1-3/4" Rd Hd Drilled) COTTER PIN, 1/4" x 1-1/2" Drawbar to Frames	2 1 1 8
32 33 34 35	110211	PLATE, Leveling	2 4

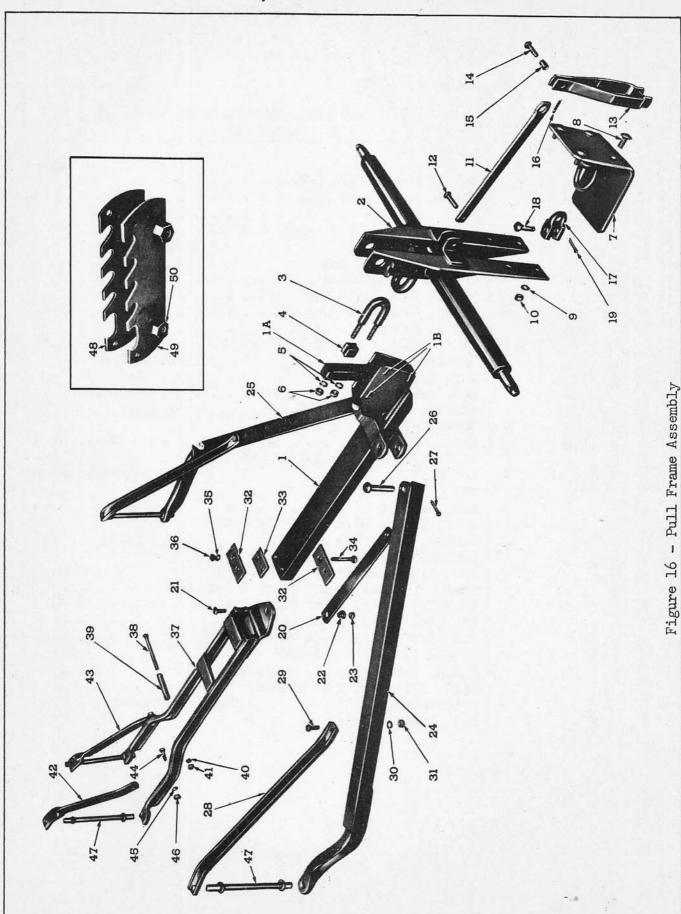


FIG.	PART NO.	NAME AND DESCRIPTION	QTY. REQ.
16	He property	GROUP 1-3A - PULL FRAME ASSEMBLY (Models 11-12 thru 15	
		Series "C"	
1	NLS	DRAFT CHANNEL (WA)	1
1A	110386	POST, Hitch	7
18	NLS	PIN, Hitch Post Stop	3
-	192366	BEARING, Latch Yoke Roller	1 3 3 3 1
-		BOLT, 3/8 - 16 x 3-1/4 Hex	3
2	110525	DRAWBAR, (WA)	1
3	110383	YOKE) FILLER) Described to Change 7	1
5 6	110774	LOCKWASHER, 7/16") Drawbar to Channel	1 2
6		NUT, 7/16" - 20 Hex)	~
7	110526	SHOE, Drawbar (WA)	1
8		BOLT, 7/16" - 20 x 1" Carr.)	
9		LOCKWASHER, 7/16") Shoe to Drawbar	4
10	77000/	NUT, 7/16" - 20 Hex)	
11 12	110396	STRAP, Cutting Angle Adjusting	1
13	110523	PIN, 3/8" x 1-5/8" Rd Hd Drl - Strap to Drawbar	1
14	رمرنسد	YOKE, Cutting Angle Adjusting (WA)	
15	110398	BUSHING Yoke to Strap	1
16		COTTER PIN, 5/32" x 3/4")	_
17	110360	CLEVIS) Shoe to Middle Draft Bar	
18		PIN, 1/2" x 1-5/8" Rd Hd Drl) Connecting Stran	1
19	ATT 0	COTTER PIN, 3/10" X 1"	
20 21	NLS	STRAP, Middle Draft Bar Connecting	1
22	110439	BOLT, 7/16" - 20 x 1-1/2" Carr) BUSHING Strap to Draft Bar.	1
23	1104)	NUT, 7/16" - 20 Hex.	-
24	NLS	DRAFT BAR, Right, Outside (WA)	1
25	NLS	DRAFT BAR, Left, Outside (WA)	1
26		PIN, 5/8" x 2-3/4" Rd Hd Drl) Draft Bar to Channel .	2
27	NT 6	COTTER PIN, 1/4" X 1-1/4"	
28	NLS	BRACE, Outside Draft Bar Angle	2
29 30		BOLT, 7/16" - 20 x 1-1/8" Hex Hd) LOCKWASHER, 7/16" Brace to Draft Bar	2
31		NUT, 7/16" - 20 Hex.	~
32	NLS	CLIP, Draft Channel	2
33	NLS	FILLER, Draft Channel Clip	1
34		BOLT, 7/16" - 20 x 2-7/8" Carr) Clip and Filler to	
35		LOCKWASHER, 7/16") Draft Bar & Adi. Frame	2
36	MT C	NUT, 7/16" - 20 Hex.	
37	NLS	DRAFT BAR ASSEMBLY, Middle	1
38		BOLT, 7/16" - 20 x 4-3/4" Hex Hd)	
39	111085	SPACER, 1/2" Std Pipe x 3-3/8") Middle Draft Bar	1
40		LOCKWASHER, 7/16"	Т
41		NUT, 7/16" - 20 Hex.	
42	NLS	BRACE, Middle Draft Bar, Right	1
43	110413	BRACE, Middle Draft Bar, Left	1

		11000000	
FIG.	PART NO.	NAME AND DESCRIPTION	QTY. REQ.
16		GROUP 1-3A - PULL FRAME ASSEMBLY (Models 11-12 thru 15 Series "C" (Cont'd)	
44 45 46 47 48 49 50	110562 110522 110522	BOLT, 7/16" - 20 x 1-3/8" Hex Hd) LOCKWASHER, 7/16" NUT, 7/16" - 20 Hex PIN, Gang Draft PLATE, Adjusting Rack (WA) PLATE, Adjusting Rack BOLT, 7/16" - 20 x 1-3/4" Carr Plates to Top Link	2 4 1 1 1 1
		30 33 32 31 31 31 SEE FIG. 18 35 -37 29 34 41 40 38 27 23 17 26 28 7	7
		39 36 20 21 21 25	
		2 7 10 9 8	
		Figure 17 - Weight Box Assemblies	
17		GROUP 1-3B - WEIGHT BOX ASSEMBLIES	
1 2 3 4 5	NLS 110572	STRAP, Front Weight Box	2 4 8
DA 6	257 5		

		7100000	
FIG.	PART NO.	NAME AND DESCRIPTION	QTY. REQ.
17		GROUP 1-3B - WEIGHT BOX ASSEMBLIES (Contid)	
6 7 8 9 10 11 12 13	NLS NLS 110559 44736-S 8	END, Front Right, Inside (RA) END, Front Left Inside (RA) HANGER, Front Bearing (WA) BOLT, 7/16" - 20" x 1-11/16" Hex Hd) WASHER, Spacer LOCKWASHER, 7/16" NUT, 7/16" - 20" Hex. BOLT, 7/16" - 20" x 1-7/16" Hex Hd) Hanger and End to Weight Box	1 4 4
14 15 16 	110596 110623	LOCKWASHER, 7/16" NUT, 7/16" - 20 Hex. TRAILER REACH, Inside (RA) CLEVIS, Reach RIVET, 3/8" - 1-3/16" Rd. Hd. PIN, 1/2" x 1-5/8" Rd Hd Drld' COTTER PIN, 3/16" x 1" Adjusting Bar	4 2 2 2 2
17	110409	BRACE, Inside Trailer Reach	~
18 19 20 21	NLS NLS 110623	BOLT, 7/16" - 20" x 1-1/4" Hex Hd) Brace to Trailer LOCKWASHER, 7/16" & Nut	2 1 2 2 2
22 22 23 25 26	110409	PIN, 1/2" x 2" Rd Hd Drld) Reach to Weight Box WASHER, 1/2" Flat) BRACE, Trailer Reach, Right & Left, Outside BOLT, 7/16" - 20" x 1-1/4" Hex Hd) LOCKWASHER, 7/16") Brace to Reach	2 2 2
27 28 29 — 30 31	NLS 110619	NUT, 7/16" - 20" Hex. COTTER PIN, 3/16" x 1" - Brace to Rear Weight Box . BAR, Snubber BOLT, 7/16" - 20 x 1-3/16" Hex Hd - Bar to Weight Box GUIDE, Snubber (WA)	2 2 4 2
32 33 34 35 36 37 38 39 40 41	NLS NLS 110625 NLS 110627	LOCKWASHER, 7/16" NUT, 7/16" - 20" Hex. CROSS STRAP, Outside (WA) (11-13,14,&15 Only) HANGER, Outside Right, Rear Bearing (WA) HANGER, Outside, Left, Rear Bearing (WA) BOLT, 7/16" - 20" x 1-7/16" Hex-Hanger, Strap to Box HANGER, Inside Right, Rear Bearing (WA) HANGER, Inside Left, Rear Bearing (WA) BOLT, 7/16" - 20" x 1-1/2" Hex Hd) BOLT, 7/16" - 20" x 1-1/2" Hex Hd) NUT, 7/16" - 20" Hex Hanger to Weight Box	4 2 1 4 1 1 4
-	113710	DECAL, "Dearborn" (1-3/4" x 9" Horizontal)	1

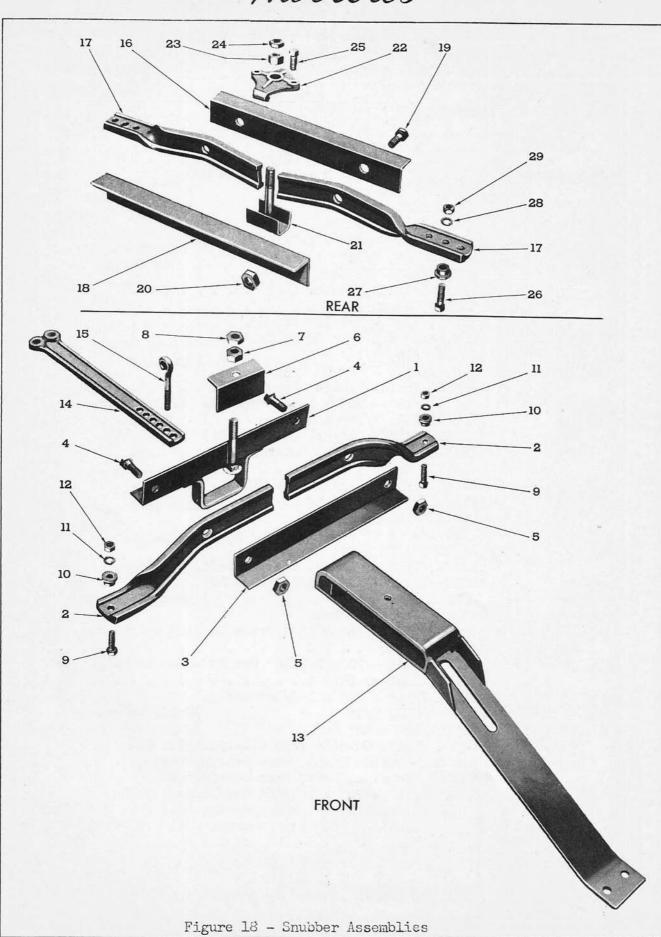
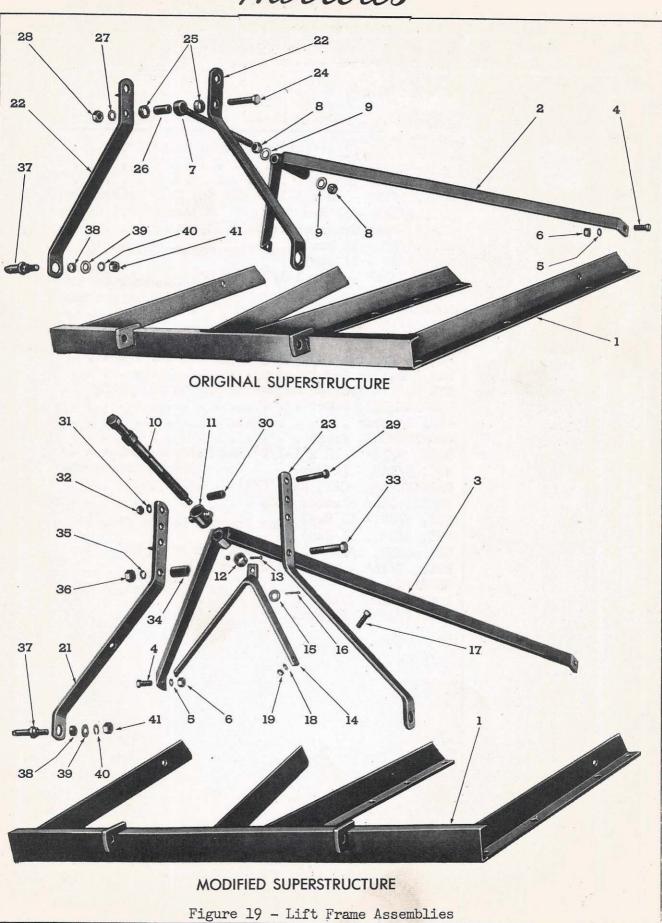


FIG.	PART NO.	NAME AND DESCRIPTION	QIY. REQ.
18		GROUP 1-3C - SNUBBER ASSEMBLIES (Models 11-12 thru 15) Series "C"	
1 2 3 4 5 6 7 8 9 10 11 12	110574 110405 110423 NLS	CROSSMEMBER, Rear (WA) (Includes Bolt) ARM, Snubber CROSSMEMBER, Front BOLT, 9/16" - 12 x 1-1/2" Hex Hd) Rear Crossmember and NUT, 9/16" - 12 Hex PLATE, Rear Crossmember Bolt Adjusting NUT, 5/8" - 11 Hex) Rear Crossmember Bolt NUT, 5/8" - 11 Jam) BOLT, 7/16" - 20 x 1-1/2" Hex Hd) BUSHING LOCKWASHER, 7/16" NUT, 7/16" - 20 Hex NUT, 7/16" - 20 Hex	1 2 1 1 2 2
13 14 15 16 17 18 19 20 21 22 23 24 25 26 27 28 29	110538 110402 302554-S8 110436 NIS 110622 110445	FRAME, Trailer Adjusting (WA). BAR, Trailer Adjusting EYE BOLT - Trailer Adjusting Bar to Adjusting Frame CROSSMEMBER, Rear ARM, Snubber CROSSMEMBER, Front BOLT, 9/16" - 12 x 1-1/2" Hex Hd)Crossmember & Arm to NUT, 9/16" - 12 Hex (CHANNEL and BOLT, Rear (WA) PLATE, Rear Snubber Stop NUT, 5/8" - 11 Hex) Rear Snubber Bolt & Stop Plate NUT, 5/8" - 11 Jam) SET SCREW, 1/2" - 13 x 1-1/4" Rd Pt Sq Hd - Stop Plate BOLT, 7/16" - 20 x 1-1/2" Hex Hd) BUSHING LOCKWASHER, 7/16" NUT, 7/16" - 20 Hex. Snubber Arm to Weight Box Weight Box	1 1 1

PA-5351-D

www.ntraci3lclub.com December, 1965



PA-5351-D

www.nt32ctorclub.com

		77400000		
FIG.	PART NO.	NAME AND DESCRIPTION	QTY	REQ.
19		GROUP 1-4A - LIFT FRAME ASSEMBLIES (Lift Type) Series "C"	11-59 Thru 11-62	11-63
1	NLS	FRAME (WA)	1	_
2	*NLS	YOKE, Support (WA)	1	_
3	***NLS	YOKE, Support (WA)	1	_
-	NLS	YOKE, Support (WA)		1
4		BOLT, 5/8" - 18 x 5/8" Hex Hd)		-
5		LOCKWASHER, 5/8") Yoke to Frame .	2	2
6		LOCKWASHER, 5/8") Yoke to Frame . NUT, 5/8" - 18 Hex.)	~	~
7	*111528	EYE BOLT, Adjusting	1	
8				
9		NUT, 3/4" - 10 Hex.) WASHER, 3/4" Flat (U.S.)) Eye Bolt to Yoke	2	-
10	**110477	SCREW, Adjusting (WA)	1	
	NLS	SCREW, Adjusting (WA)		7
11	**111731	BEARING, Adjusting Screw, Front	7	1 1 2
12	**NLS	COLLAR, Adjusting Screw	1 1 1	1
13	**	BOLT, 1/4" - 20 x 1-3/4" Hex Hd-Cllr to Adj Sc	1	1
14	**NLS	BEADING & SUDDODE Adjusting Server (MA)	1	2
	NLS	BEARING & SUPPORT, Adjusting Screw (WA)	1	-
15	מדועו	BEARING & SUPPORT, Adjusting Screw (WA)	=	1
16.		WASHER, 5/8" Flat (U.S.) Bearing & Support to		
120000000000000000000000000000000000000		COTTER PIN, 1/4" x 1-1/4") Adjusting Screw .	1	1
17		BOLT, 7/16" - 20 x 1-1/4" Hex Hd) Adj. Screw		
18		LOCKWASHER, 7/16") Bearing to Top NUT, 7/16" - 20 Hex.) Link Bracket		
19		NUT, 7/16" - 20 Hex.) Link Bracket	2	2
21	**NLS	BRACKET, Top Link, Right (WA)	1	
22	*NLS	BRACKET, Top Link	2	-
23	**NLS	BRACKET, Top Link	1	-
	NLS	BRACKET, Top Link	-	2
24		BOLT, 5/8" - 18 x 3-1/2" Hex Hd)	1	_
25	*	WASHER 7/8" Flot	2	-
26	*111530	SDACER Tong	7	_
27		LOCKWASHER, 5/8" Bolt to Bracket	1	_
28		NUT, 5/8" - 18 Hex.)		
29		BOLT, 7/16" - 20 x 3-1/4" Hex Hd)		
30	**110831	SPACER, 3/8" Std Pipe x 1-13/16") Adjusting Screen	J	
31		LOCKWASHER, 7/16" to Brackets	1	1
32		NUT, 7/16" - 20 Hex.		
33		BOLT, 5/8" - 18 x 3-1/2" Hex Hd.)		
34	**111530	SPACER, 3/4" Std Pipe x 1-13/16") Bracket to	1, 1,	
35		LOCKWASHER, 5/8" Bracket .	1	
36		NUT, 5/8" - 18 Hex.	_	
37	103283	PIN, Link	2	
21	103497	PIN, Link	~	2
38		BUSHING, 1-1/8" O.D. x 29/32" I.D.)	1	~
	111519		2	-
39		WASHER, 5/8" Flat (U.S.) Pin, Bracket	2	2
40		LOCKWASHER, 5/8") to Frame		
41	170770	NUT, 5/8" - 18 Hex.	2	2
	113713	DECAL, "Dearborn" (2-1/8" x 11" Horizontal) .	1	1
		*Old superstructure parts used prior to Serial N		
		11-59-1606, 11-60-1805, 11-61-2020 and 11-62-11		
		New superstructure parts effective with Serial		3
		11-59-1606, 11-60-1805, 11-61-2020 and 11-62-11	24.	

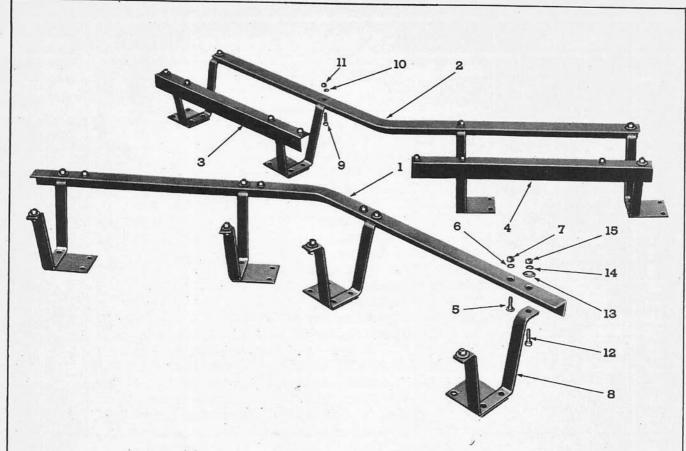
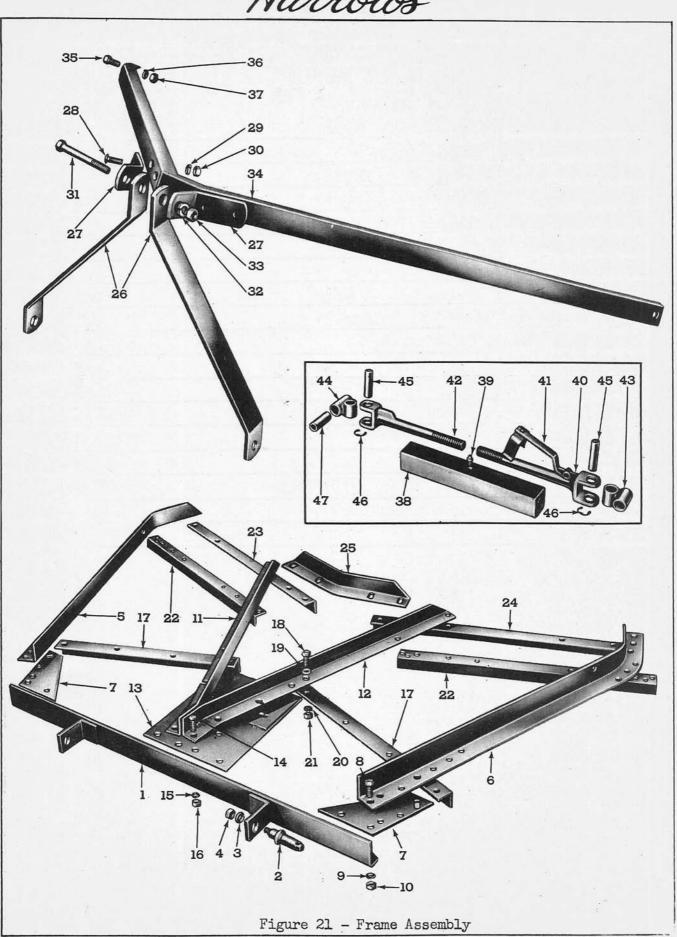


Figure 20 - Gang Frame Assembly

FIG.	PART NO.	NAME AND DESCRIPTION	QTY.	REQ.
20		GROUP 1-4B - GANG FRAME ASSEMBLY (Lift Type) Series "D"	11-59	11-63
1 - 2 - 3 4 5 6 7	NLS NLS NLS NLS NLS	STRUT, Front Cross STRUT, Front Cross STRUT, Rear Cross STRUT, Rear Cross STRUT, Rear Cross STRUT, Short Rear Cross, Left STRUT, Short Rear Cross, Right BOLT, 7/16" - 20 x 1" Carr.) LOCKWASHER, 7/16" Struts to Frame	1 - 1 1 1 8	1 8
9 10 11 12 13 14 15	111442 110559	NUT, 7/16" - 20 Hex.) HANGER, Bearing (WA) HANGER, Bearing (WA) BOLT, 7/16" - 20 x 1-1/2" Hex Hd) Hanger & Strut to Frame NUT, 7/16" - 20 Hex.) BOLT, 7/16" - 20 x 1-1/4" Hex Hd) Hanger & Struts to Frame WASHER, 7/16" Flat (U.S.) LOCKWASHER, 7/16") NUT, 7/16" - 20 Hex.)	4	- 8 4

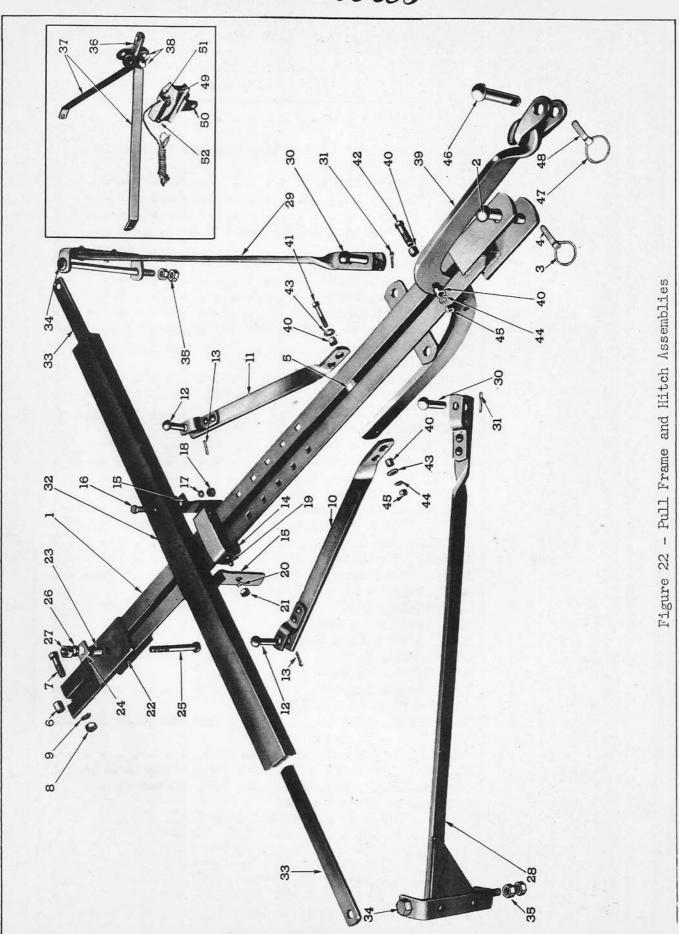


PA-5351-D

		,	
FIG.	PART NO.	NAME AND DESCRIPTION	QTY. REQ.
21		GROUP 1-5 - FRAME ASSEMBLY (Models 11-85, 86, 87, 93,	
		(Lift Type) 98, 99, 102, 132, 133, 134) Series "E"	-911
			-
1	111810	BAR, Head (WA)	1
2	131010	PIN, Link) LOCKWASHER, 5/8") Top Link Bracket to Head Bar	2
3		NUT, 5/8" - 18 Hex)	~
4 5	112797	STRUT, Outer, Right	1
6	112794	STRUT, Outer, Left	1
7	112792	PLATE Frame	2
8		BOLT, 7/16" - 14 x 1-1/2" Hex Hd) Plate to Outer Strut	
9		LOCKWASHER, 7/16") to Head Bar & Hanger	
10		NUT, 7/16" - 14 Hex.	1
11	112795	STRUT, Inner, Right	i
12	112796 112783	STRUT, Inner, Left	ī
14	112 (0)	BOLT, 7/16" - 14 x 1-1/2 Hex Hd) Plate to Inner Struts	
15		LOCKWASHER, 7/16" and Head Bar	8
16		NUT, 7/16" - 14 Hex.	
17	112779	STRUT, Cross, Front	2
18		BOLT, 7/16" - 14 x 1-1/2" Hex Hd)	
19		WASHER, 7/16" Flat (U.S.) Strut Attachings	10
20		LOCKWASHER, 7/16"	
21	110000	NUT, 7/16" - 14 Hex.)	
22	112793 112808	STRUT, Rear, Short	2
24	112807	STRUT, Rear Cross, L.H.	i
25	112806	LINK, Rear Cross Strut	ī
		BOLT, 7/16" - 14 x 1-1/2" Hex -Struts & Hgrs to Struts	12
26	111813#	BRACKET, Top Link	2
	110115##	BRACKET, Top Link	2
27	110114	STRAP, Frame Support Yoke	2
28		BOLT, 7/16" - 14 x 1-1/8" Carr.) LOCKWASHER, 7/16") Strap to Yoke	1
29 30		LOCKWASHER, 7/16") Strap to Yoke NUT, 7/16" - 14 Hex.	4
31		BOLT, 5/8" - 11 x 4-1/2" Hex.)	
32		LOCKWASHER, 5/8") Brkt. & Strap to Yoke	1
33		NUT, 5/8" - 11 Hex.	
34	111814	YOKE, Frame Support	1
35		BOLT, 5/8" - 11 x 1-1/2" Hex.)	0
36		LOCKWASHER, 5/8") Yoke to Outer Struts	2
37 38	111822#	NUT, 5/8" - 11 Hex.) HOUSING, Adjustable Top Link (WA)	1
39	IIIOZZII	FITTING, 1/8" - 27 x 3/4" Str Lube - Top Link Housing	ī
40	112405#	YOKE ASSEMBLY, Adj. Top Link, L.H. Thread	1
7		Consists of Yoke plus:	
41	112408#	LOCK, Adjustable Top Link Yoke (RA)	1
42	112406#	YOKE, Adjustable Top Link, R.H. Thread	1
43	112404#	KNUCKLE, Adjustable Top Link, Short	1
44	112407#	KNUCKLE, Adjustable Top Link, Long	2
45	112422#	PIN Knuckle to Tractor	4
46	112423#	RING, Retainer) SPACER, Top Link	ı
47	103028##	SPACER, Top Link	1
- ble (# Darion to	12-11-12-11-1

PA-5351-D

Prior to) Serial #79234
After) Serial #79234



PA-5351-D

www.ntractorclub.com

7100000			
FIG.	PART NO.	NAME AND DESCRIPTION	QTY. REQ.
22		GROUP 1-6A - PULL FRAME AND HITCH ASSEMBLIES (Models 11-88, 89, 90, 105, 112, 113, 114 & 116) Series "F" (Pull Type)	
1 2 3 4 5 6 7 8 9 10 11 12 13	112230 112459 @ @ 112448 NLS 112364 112365 112383	TONGUE, Hitch (WA) PIN, Clevis RING, Linch Pin PIN, Linch PULLEY, Angling SPACER, Hitch Tongue BOLT, 5/8" - 18 x 2-1/8" Hex.) LOCKWASHER, 5/8" NUT, 5/8" - 18 Hex. BAR, Inner Draft (RA) Right BAR, Inner Draft (RA) Left PIN, 5/8" x 2-1/8" x 2-1/8" Rd Hd Drld) Inner Draft Ba COTTER PIN, 3/16" x 1") to Inner Links	1 1 1 2 2 1 1
14 15 16 17 18 19 20 21	# * 112691** NLS * 112694** * * * * * * * * * * * * * * * * *	GUIDE, Tongue (WA) GUIDE, Tongue Leveling SPACER, Tongue Leveling SUPPORT, Tongue Leveling Guide BOLT, 7/16" - 20 x 1-1/8" Carr.) Guide to Stabilizer LOCKWASHER, 7/16" NUT, 7/16 - 20 BOLT, 7/16 - 14 x 1" Carr Short Nk.) LOCKWASHER, 7/16" Guide to Support NUT, 7/16" - 14 Hex.	1 1 4 2 2 2 2
22 23 24 25 26 27	112463 112466* 112693** 300090 * *	GUIDE, Hitch Tongue, Rear BUSHING, Front Lug BUSHING, Front Lug RETAINER, Front Lug BOLT, 5/8" - 18 x 5-1/2" Hex) BOLT, 5/8" - 18 x 5" Hex CCKWASHER, 5/8" NUT, 5/8" - 18 Hex.	1 1 2 2
28 29 30 31	112491 112489 112383	BAR, Outer Draft (RA) Right BAR, Outer Draft (RA) Left PIN, 5/8" x 2-1/8" Rd Hd Drld) COTTER PIN, 3/16" x 1" Bar to Tongue	1 1 2
32 33 34 35	112343 NLS * 112346 112382* 105107**	STABILIZER, Hitch (WA) SPACER, Stabilizer TONGUE, Stabilizer PIN, 5/8" x 9-3/4" Rd Hd DrldBar to Stab. Tongue BOLT, 5/8" - 18 x 11-1/2" Hex) Outer Draft Bar to NUT, 5/8" - 18 Hex.) Stabilizer Tongue *Used Prior to Serial No. 8986 & then from Serial No. 9012 through Serial No. 9023. **Used Effective with Serial No. 8986 through Serial No. 9011 then after Serial No. 9023.	1 2 2 2 2 2 4

FIG.	PART NO.	NAME AND DESCRIPTION	QTY. REQ.
22		GROUP 1-6A - PULL FRAME AND HITCH ASSEMBLIES (CONT'D) HARROW HITCH (FORD TRACTOR) Series "F" Standard Equipment for Models 11-88, 89, 90 and 105	
36 37 38 39 40 41 42 43 44 45	112460 112443 112550 112552 131033	YOKE, Tongue Hitch LINK, Tongue Hitch BOLT, 5/8" - 18 x 2-3/8" Hex. Hd Link to Yoke CAM, Angling (Forged Assembly) SPACER, Angling Stop BOLT, 7/16" - 20 x 2-1/4" Hex) BOLT, 7/16" - 20 x 2" Hex Hd) WASHER, 7/16" Flat (U.S.)) Spacers to Angling Cam LOCKWASHER, 7/16") NUT, 7/16" - 20 Hex.	1 2 1 4 1 2 2 2 2
46 47 48	112459 @ @	PIN, Clevis RING, Linch Pin PIN, Linch	1 1
		SPECIAL NOTE	
		When using the Ford Tractor Hitch the following listed items should be attached to the tractor:	
	* 230043 N.L.S. * 230061 N.L.S. * 230910 N.L.S. * 230911 N.L.S. 148179 230044 9N-508-B 9N-573-B @	BRACKET, Stabilizer, Right - 8N & NAA Tractors BRACKET, Stabilizer, Left - 8N & NAA Tractors BRACKET, Stabilizer, Right - 600 & 800 Tractor BRACKET, Stabilizer, Left - 600 & 800 Tractor BRACKET, Stabilizer - 700 & 900 Tractor PIN, Anchor ANCHOR, 5/8" Lockwasher & Nut CHAIN RING, Linch Pin Locking PIN, Linch	1 1 2 2 2 2 2 2 2 2 2 2 2
		MODEL 11-118 - HARROW HITCH (UNIVERSAL) Standard Equipment for Models 11-112, 113, 114 & 116	
49 50 51 52 	112462 112502 112450 112524 112525	GUIDE, Front Hitch Tongue PIN, Guide COTTER PIN, 3/16" x 1") STOP, Angling (WA) PIN, Stop, 3/8" COTTER PIN, 1/8" x 3/4") SPRING, Stop, Return @Replaced by 2N-608 Linch Pin & Ring Assembly * " 231254	1 1 1

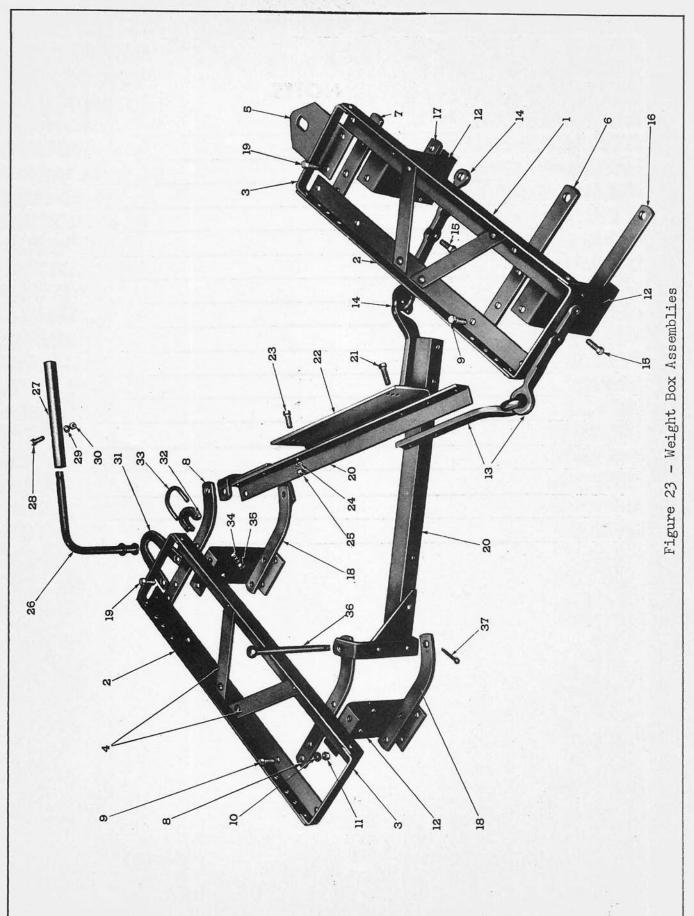


FIG.	PART NO.	NAME AND DESCRIPTION	QIY REQ
23		GROUP 1-6B - WEIGHT BOX ASSEMBLIES (Models 11-88, 90, 105, 112, 113, 114, 116) Series "F" (Pull Type)	
1 2 3 4 5 6 7 8 9 10 11 12 13 14 	NLS NLS 112387 NLS 112342 112358 112359 112360 112375 112447 112440 112446 NLS 112356 112441 112361	FRAME, Weight Box, Front FRAME, Weight Box, Rear STRAP, End BRACE, Weight Box RIVET, 3/8" x 15/16" Rd. Hd. LUG, Front Guide STRAP, Pull, Upper, Outer STRAP, Upper, Inner STRAP, Pull, Upper, Rear BOLT, 7/16" x 20 x 1-3/8" Hex Hd) LOCKWASHER, 7/16" Straps to Weight Box NUT, 7/16" - 20 Hex. HANGER, Bearing LINK, Outer, Right (Forged Assy.) LINK, Inner, Right (Forged Assy.) LINK, Outer, Left (Forged Assy.) LINK, Inner, Left (Forged Assy.) BOLT, 7/16" - 20 x 1-3/8" Hex - Links to Hangers STRAP, Pull, Outer, Lower Front STRAP, Center, Lower Front STRAP, Pull, Lower Rear BOLT, 7/16" - 20 x 1-3/4" Hex Hd) BOLT, 7/16" - 20 x 1-3/8" Hex Hd) Straps to Hangers	4 4 8 8 32 2 2 2 4 16 8 1 1 1 8 2 2 4 4
20 21 22 23	112485 112490 112380	DRAWBAR (Riveted Assembly) Right DRAWBAR (Riveted Assembly) Left BOLT, 7/16" - 20 x 1-3/8" Hex - Drawbar to Links PLATE, Leveling	2 2 4 2
24 25 26 27 28 29	112501 112496	Lockwasher, 7/16" NUT, 7/16" - 20 x 1-1/8" Hex) NUT, 7/16" - 20 Hex. ROD, Tie SLEEVE, Tie Rod BOLT, 7/16" - 20 x 2" Hex Hd) LOCKWASHER, 7/16" Tie Rod to Sleeve	4 2 1 2
30 31 32 33 34 35	112499 112500 133548	NUT, 7/16" - 20 Hex. CRADLE, Tie Rod CAGE, Tie Rod U-BOLT, 7/16" - 14 LOCKWASHER, 7/16" NUT, 7/16" - 14 Hex.)	2 2 2 4
36 37 	112382	PIN, 5/8" x 9-3/4" Rd Hd Drld) Drawbars to Rear COTTER PIN, 3/16" x 1" Pull Straps DECAL	4 4 1

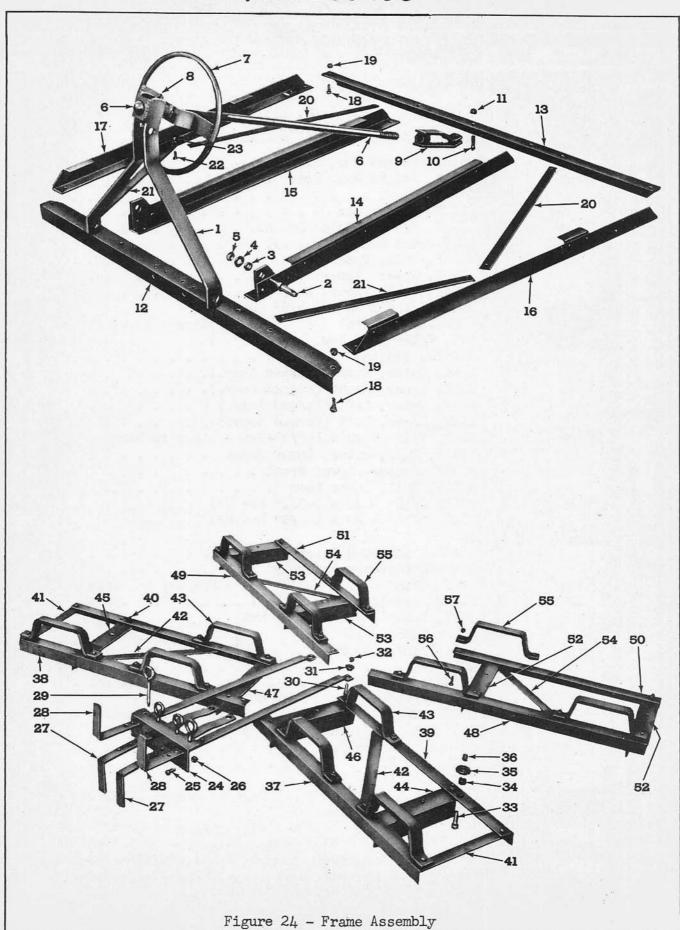


FIG.	PART NO.	NAME AND DESCRIPTION	QTY. REQ.
24		GROUP 1-7 - FRAME ASSEMBLY (Models 11-143, 144, 145, 146, 147 and 148) (Cont'd)	
41 42 —	NLS NLS	BRACE, Front Gang (Short) BRACE, Front Gang (Long) RIVET, 3/8" x 3/4" Rd. Hd.) Braces to Angles RIVET, 3/8" x 1-3/8" Rd. Hd.)	2 2 4
43	113018*	RETAINER, Gang, Front	6 6 2 8
44 45 46 47 —	113027 113029 NLS 113028	SUPPORT, Hanger, L.H. (Special) SUPPORT, Hanger, R.H. (Special) SUPPORT, Hanger, L.H. SUPPORT, Hanger, R.H. BOLT, 7/16" - 20 x 1-1/8" Hex) BOLT, 7/16" - 20 x 1-1/4" Hex) Supports to Angles NUT, 7/16" - 20 Elastic Stop)	1 1 1 6 4 10
48 49 50 51 52 53 —	113021 113023 113022 113024 113028 NLS	ANGLE, Rear Gang Front, L.H. ANGLE, Rear Gang Front, R.H. ANGLE, Rear Gang Rear, L.H. ANGLE, Rear Gang Rear, R.H. SUPPORT, Hanger, L.H. SUPPORT, Hanger, R.H. BOLT, 7/16" - 20 x 1-1/2" Plow - Support to Rr Angle BOLT, 7/16" - 20 x 1-1/8" Hex) BOLT, 7/16" - 20 x 1-3/4" Hex) Supports to Angles NUT, 7/16" - 20 Elastic Stop)	1 1 1 2 2 2 6 4 12
54 55 56. 57	113025 113018 113713	BRACE, Rear Gang RETAINER, Gang, Rear BOLT, 7/16" - 20 x 1-1/2" Hex) Rets. to Rr. Gang Angle NUT, 7/16" - 20 Elastic Stop) DECAL, "Dearborn" (2-1/8" x 11 Horizontal)	2 6 8
		*NOTE: The Outer Front Gang Retainers which are Riveted in place must be serviced with the following parts:	
		1 - 113018 RETAINER 2 BOLT, 7/16" - 20 x 1-1/4" Hex. Hd. 2 NUT, 7/16" - 20 Elastic Stop	
		(It will also be necessary to enlarge the holes in the Front Gang Angles)	




Figure 25 - Frame and Wheel Assemblies (Series "H")

		7.000000	
FIG.	PART NO.	NAME AND DESCRIPTION	QTY. REQ.
25		GROUP 1-8 - FRAME AND WHEEL ASSEMBLY (Models 11-153 thru 11-167) Series "H" (Pull Type)	
1 2	NLS NLS	HITCH (WA)	1
3 4		BOLT, 5/8" - 11 x 2-1/4" Hex Hd) Angles	1
5 6 7	113107 111856 113108	PIN, 5/8" x 4-13/16" Hitch)Hitch to Tongue & Tractor PIN, 9/16" x 3" Self Locking)	2
8 9	NLS 113062	CARRIER, Hose (Use 1/2 - 13 Nut) STRAP - Transportation Lock BUSHING, Lock Strap	1
10 11 12		NUT, 1/2" - 13 x 1-1/2" Hex Hd) Frame Attaching	42
13	113073	PIN, 1/2" x 2 Drld. Rivet) Strap to Axle	1
15 16	113074 113075	RETAINER, Axle, Inner, R.H. RETAINER, Axle, Outer	1 2
17	NLS 113713	BRACKET, Cylinder Mounting (WA) DECAL, "Dearborn" (2-1/8" x 11" Horizontal)	1
18	113113 113114	WHEEL, 5.00 - 15	2 2
19 20 21	113115 113118 113116	BEARING ASSEMBLY	2 2 4
22 23	113117	WASHER, Wheel PIN, 1/4" x 2-1/2" Groov Wheel	4 4
24 25 26	113110	SHIELD, Dust (WA) FITTING, 1/8" - 27 x 29/32", 67-1/2° Lube - Wheel BOLT, 5/8" - 11 x 1-1/2" Hex) Wheel to Axle & Spindle	2 4
27		LOCKWASHER, 5/8")Wheel to axie & Spindle HYDRAULIC LIFT JACK	
28	NLS	PLATE, Hydraulic Jack Base (WA)	1,
29 30 31	NLS	BOLT, 5/16" - 18 x 1" Hex Hd - Plate to Jack YOKE, Extension (WA)	1 3 1 1 2
32 33	143742 111856	PIN, 1" x 3-1/8" Yoke) Yoke to Axle PIN, 9/64" x 3" Self Locking)	2 4
	110329	RATCHETING LIFT JACK	AR

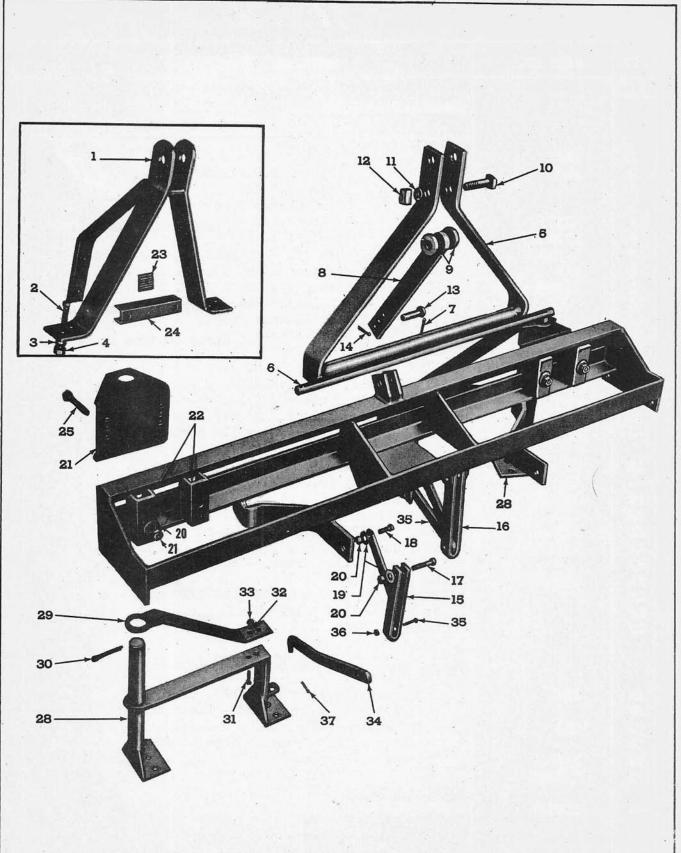


Figure 26 - Lift Frame Assembly

		7.000000		
FIG.	PART NO.	NAME AND DESCRIPTION	QTY.	REQ.
26		GROUP 1-9 - LIFT FRAME ASSEMBLY - REVERSIBLE BUSH & BOG (Lift Type)		11-140 11-141 11-142
1 2	110922	BRACKET, Top Link (WA)	1	-
3 4 5	112917	LOCKWASHER, 7/16") Bracket to Frame NUT, 7/16" - 20 Hex.) BRACKET, Top Link, (WA)	1	-
6	112586	PIN, Pull		1
7		COTTER PIN, 3/16" x 1-3/4" - Pin to Bracket	_	ī
-	103497	PIN, Link (Use 5/8" Washer & Nut)	2	_
8	112241	BRACE, Top Link	-	1
9	112242	SPACER, Top Link	-	2
10		BOLT, 3/4" - 10 x 3-1/2" Hex) Proce & Green		
12		MIT 3/4" - 10 Her	-	1
14		PIN, 3/4" x 2-1/2" Drld. Rivet) Brace to Frame COTTER PIN, 1/4" x 2"	-	1
15	112163	STIRRUP and BRACE, Right (WA)	1	1
1.6	112160	STIRRUP and BRACE, Left (WA)	1	1
17		BOLT, 5/8" - 18 x 3 Hex Stirrup and Brace	2 2	2 2
19		BOLT, 5/8" - 18 x 1-3/4" Hex) to Frame to Frame		2
20		NUT, 5/8" - 18 Hex.	4	4
~0		NOI, 7/6 - 10 hex.	4	4
21	113735	SADDLE, Trunnion	1	2
22	113734	BLOCK, Adjusting (WA)		4
23	110952 112091	LOCK, Trunnion Saddle	2	1-
25	112091	GUIDE	2	-
26 27		WASHER, 3/4" Flat) Saddle to Frame NUT, 3/4" - 16 Hex.)	4	4
28	112257	GANG FRAME, (WA)	2	2
29	NLS	BRACE, Gang Frame (WA)	2	2 2 2
30		COTTER PIN, 3/8" x 3" - Gang Frame	. 2	2
31		BOLT, 7/16" - 14 x 2 Hex)		
32 33		LOCKWASHER, 7/16") Brace to Gang Frame NUT, 7/16" - 14 Hex.)	4	4
34	112269	ARM, Adjusting Link, Right	7	7
	112271	ARM, Adjusting Link, Left.	1	1
35		PIN, 3/8" x 1 Rd Hd Drilled) Arm to Stirrup		-
36		COTTER PIN, 1/8" x 1") and Brace	2	2
37		COTTER PIN, 1/4" x 1-1/2" - Arm to Gang Frame	2	2
	109422	DECAL, "Dearborn" (2-1/8" x 11" Vertical)	1	1
12.50	William I Street		4	

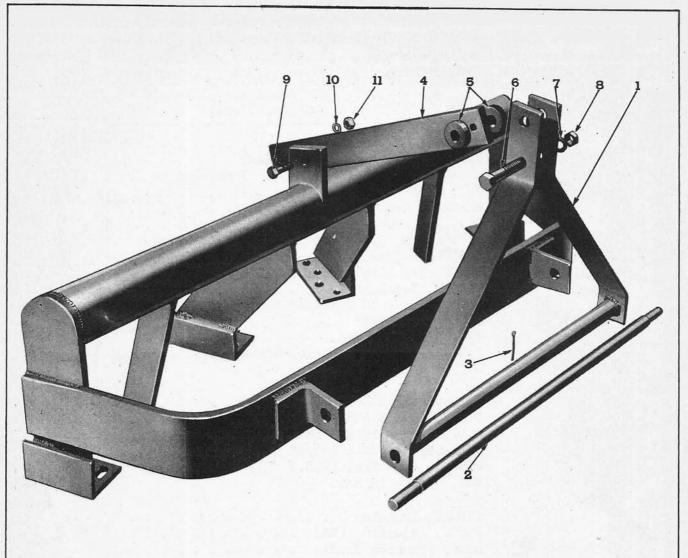


Figure 27 - Frame Assembly

FIG.	PART NO.	NAME AND DESCRIPTION	QTY. REQ.
27		GROUP 1-10A - FRAME ASSEMBLY (Models L11-120, 122, 124, 11-125, 126, and 127) BUSH & BOG (Lift Type)	
1 2 3 4 5 6 7 0	112917 112586 NLS 112242	BRACKET, Top Link (WA) PIN, Pull COTTER PIN, 3/16" x 1-3/4" BRACE, Frame SPACER, Top Link BOLT 5/8" - 18 x 3-1/4" Hex) LOCKWASHER, 5/8" Brace and Spacer to Top Link Bracket	1 1 1 2
7 8 9 10 11	113713	NUT, 5/8" - 18 Hex.) BOLT, 5/8" - 18 x 2" Hex) LOCKWASHER, 5/8") Brace to Frame NUT, 5/8" - 18 Hex.) DECAL, "Dearborn" (2-1/8" x 11" Horizontal)	1

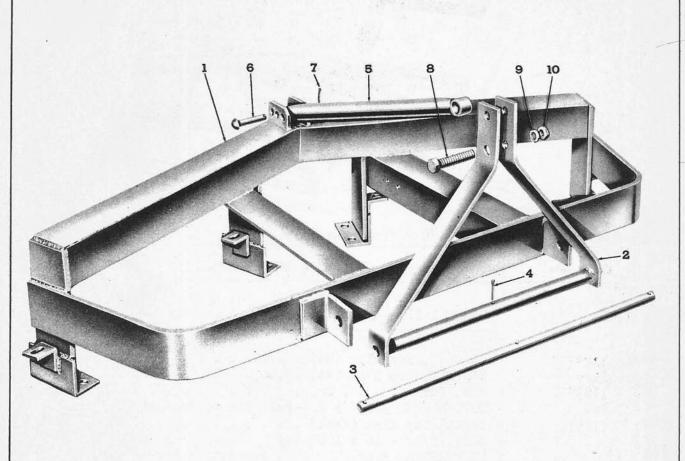


Figure 27A - Frame, Bush & Bog

FIG.	PART NO.	NAME AND DESCRIPTION	QTY. REQ.
27A		GROUP 1-10B - FRAME ASSEMBLY (Models 11-221, 222, & 223) BUSH & BOG (Lift Type)	
1 2 3 4	NLS 113519 112586	FRAME, Bush & Bog	1 1 1 1
5 6 7 8 9	NLS 303942	BRACE, Frame PIN, 3/4 x 3-1/2 Button Hd., Drld. COTTER PIN, 1/4 x 1-1/2 - Pin BOLT, 3/4 - 10 x 4 Hex) LOCKWASHER, 3/4 NUT, 3/4 - 10 Hex. BRACE, Frame PIN, 2/4 x 3-1/2 Button Hd., Drld Brace Drld Brace to Bracket NUT, 3/4 - 10 Hex.	1 1 1

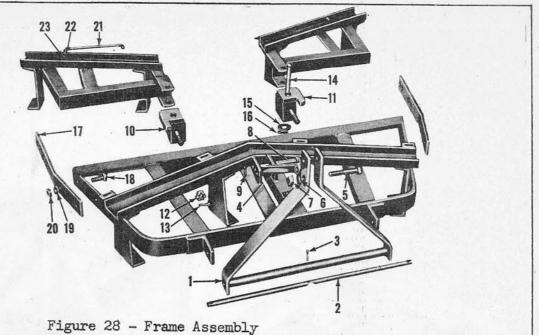


FIG.	PART NO.	NAME AND DESCRIPTION	1.012.00	Y.
28		GROUP 1-11A - FRAME ASSEMBLY - FOLD-OVER	L1-135	11-139 11-151
- 1 2 3 4 5 6 7 8 9 - 10 11 12 13 14	112830* 112917** 112586 112914 NLS 112916 112915	BRACKET, Top Link (WA) BRACKET, Top Link (WA) PIN, Pull COTTER PIN, 3/16" x 2 - Pull Pin to Bracket BRACE, Top Link (Cast) BOLT, 3/4" - 10 x 4 Sq Hd) LOCKWASHER, 3/4" Bracket to Brace NUT, 3/4" x 3-1/2" Button Hd Rivet) PIN, 3/4" x 3-1/2" Button Hd Rivet) Brace to COTTER PIN, 3/16" x 2 Frt. Frame PIN, Pivot - Frt. Frame to Rr. Frames HINGE, Pivot R.H. (WA) HINGE, Pivot L.H. (WA) NUT, 1-8 Hex. Slotted COTTER PIN, 1/4" x 1-1/2") PIN, 3/4" x 5-1/4" Drld Rivet)	1	1 1 1 1 1 1 2
15		WASHER, 3/4" Flat) To Rear Frames COTTER PIN)	-	2
17 18 19 20	112936	STRAP, Adjusting	-	8
21 22	112942	BAR, Rear Frame Tie	_	1 2
23	113713	WASHER, 5/8" Flat COTTER PIN, 5/32" x 1-1/4") DECAL, "Dearborn" (2-1/8" x 11? Horizontal)	1	1
	1	*Used Prior to Serial No. 11-135-3590. **Used Effective with Serial No. 11-135-3590.		

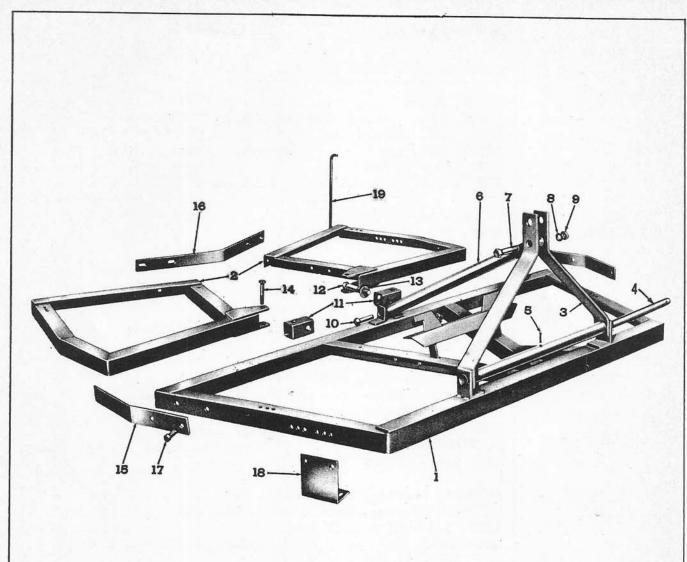


Figure 28B - Frame, Fold-Over

		B		
FIG.	PART NO.	NAME AND DESCRIPTION	QTY.	REQ.
28B		GROUP 11B - FRAME ASSEMBLY, FOLD-OVER		11-21
1 2 3 - 4 - 5	113519 113520 112586 113554	FRAME, Fold-Over (Not Serviced). FRAME, Rear, Left & Right (Not Serviced) BRACKET, Top Link (WA) BRACKET, Top Link (WA) PIN, Pull PIN, Pull COTTER PIN, 3/16 x 1-3/4 - Pin	1 1 - 1	1 1 - 1 1 1

FIG.	PART NO.	NAME AND DESCRIPTION	Q1 RE	Y. Q.
28B			11-212	
		GROUP 1-11B - FRAME ASSEMBLY (Cont'd)	11-213 11-214	
6 - 7	113536	BRACE, Frame (Use 113536 plus 354433-S8Washer) BOLT, 3/4 - 10 x 4 Hex)	1 -	- 1
8 9		LOCKWASHER, 3/4) Brace to Bracket NUT, 3/4 - 10 Hex)	1	1
10	303942	PIN, 3/4 x 3-1/2 Button Hd, Drld	1	1
11 12 13	NLS 113575	HINGE, Pivot BOLT, 7/8 - 9 x 6-1/2 Sq Hd) WASHER, 7/8 Flat NUT, 7/8 - 9 Hex Slotted Front Frame	2 2 4 2 2	2 2 4 2
		COTTER PIN, 3/16 x 1-1/2)	2	2
14		BOLT, 3/4 - 10 x 4 Hex) LOCKWASHER, 3/4) Pivot Hinge to Rr Frame NUT, 3/4 - 10 Hex)	2	2
15	113497 113530 NLS	STRAP, Connecting, Side STRAP, Rr. Connecting, 11-212, 214, 215 STRAP, Rr. Connecting, 11-213, 216	2 1 1	2 1 1
17		BOLT, 5/8 - 11 x 1-1/2 Hex) Rear and Side LOCKWASHER, 5/8 Straps to Frame NUT, 5/8 - 11 Hex	12	12
18	113553 113514	SUPPORT, Bearing, 8 on 11-213, 216 SUPPORT, Bearing, Rear, 11-212, 214, 215 BOLT, 5/8 - 11 x 1-1/2 Hex)	4 4	4 4
		LOCKWASHER, 5/8) Support to Frame . NUT, 5/8 - 11 Hex)	8	8
19	112942	BAR, Tie	1 2	1 2

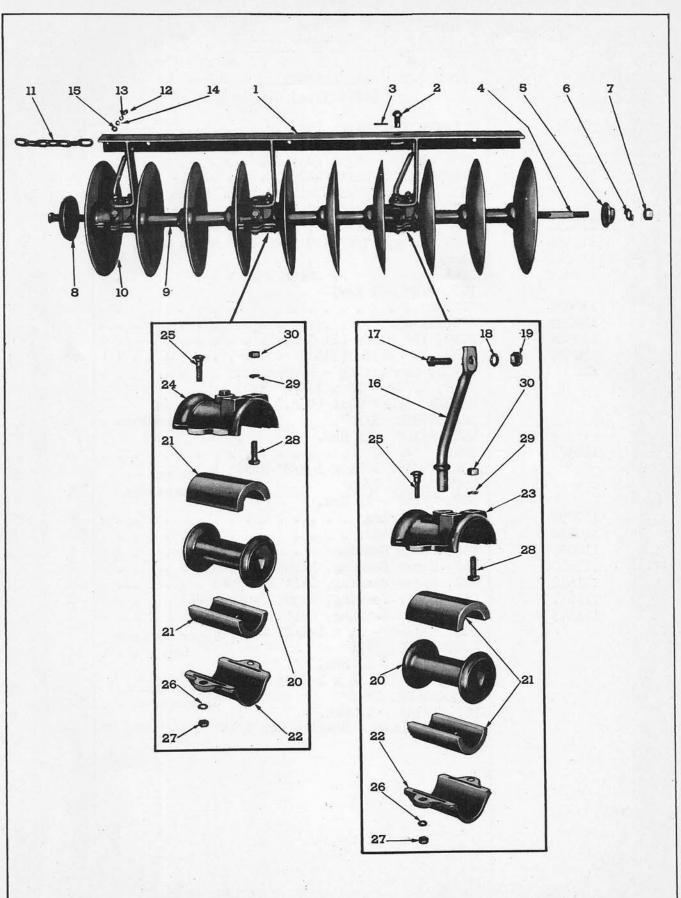
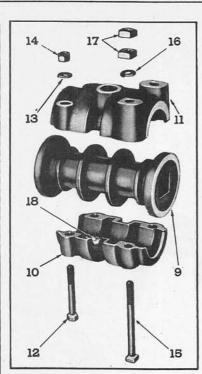


Figure 29 - Gang Assembly

FIG.	PART NO.	NAME AND DESCRIPTION	QTY.	REQ.
29			11-1	
		GROUP 2-1 - GANG ASSEMBLIES - Series "A"	11-2	77_
		(Lift Type) Single Disc		ahada
_]	NLS	CROSSMEMBER Dight (LIA)		
1	NLS	CROSSMEMBER, Right (WA) CROSSMEMBER, Left (WA)	1	-
_	NLS	CROSSMEMBER, Right (WA)	1	-
-	NLS	CROSSMEMBER, Left (WA)	_	1
2		PIN, 3/4" x 1-3/4" Drilled End) Brace to		
3		COTTER PIN, 3/16" x 1-1/4") Crossmember	2	2
4	110031	BOLT, Gang, (7/8" - 9 x 61-1/2" Sq)	2	_
-	110454	BOLT, Gang, $(7/8" - 9 \times 74-1/2" \text{ Sq})$	_	2
5	110044	WASHER)		
6 7	110045	LOCK) Gang Bolt	2	2
8	110032	NUT, 7/8" - 9 Hex)		
9	110033	BUMPER SPACER, Disc	2	2
ó	110588	DISC, 16" Plain (11-1&3).	12	14
_	110589	DISC, 18" Plain (11-12)	20	24
1	NLS	CHAIN, Connecting - Crossmember	1	1
2		BOLT, 5/16" - 18 x 1-1/4" Hex)		_
3		WASHER, 5/16" Flat (U.S.)) Chain to		
4		LOCKWASHER, 5/16") Crossmembers	2	2
.5	770700	NUT, 5/16" - 18 Hex.		
.6	110503	BRACE, Leg	4	4
7 8		BOLT, 7/16" - 14 x 1-3/8" Hex) Brace to		
9		LOCKWASHER, 7/16" NUT, 7/16" - 14 Hex. Drace to Crossmember	4	4
0.0	110037	SPOOL, Bearing		8
1	110038	BEARING, Wood	12	16
2	110039	CAP, Lower Bearing	6	6
-	111610	CAP, Upper Bearing, Right End (WA)		2
3	111612	CAP, Upper Bearing, Left End (WA)		2
-	111611	CAP, Upper Bearing, Right Center (WA)	1	2
4	111613	CAP, Upper Bearing, Left Center (WA)	1	2
5		BOLT, 7/16" - 14 x 1-1/2" Carr) Upper to Lower		
7		LOCKWASHER, 7/16") Cap	12	16.
8		BOLT, 7/16" - 14 x 1-3/8" Hex) Upper Bearing to		
9		LOCKWASHER, 7/16") Crossmorthon		-,
0		NUT, 7/16" - 14 Hex. Crossmember	12	16
-		FITTING, Lube - Bearing Cap 5/16" x 3/4" Str Dr	6	8
			15.7	




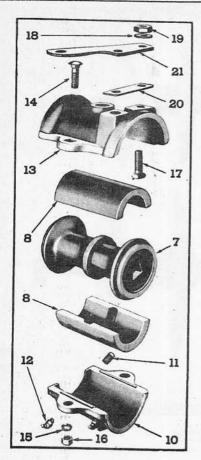


Figure 30 - Disc and Bearing Assemblies

FIG.	PART NO.	NAME AND DESCRIPTION	QTY.	REQ.
30				
		GROUP 2-2 - DISC AND BEARING ASSEMBLIES Series "B"	11-5 11-7	
1 2	110157 110158 110168	BOLT, Gang, 6' (1-8 x 32-1/4" Sq) BOLT, Gang, 7' (1-8 x 39-1/2" Sq) WASHER	4	- 4
3.	111773	LOCK) Gang Bolt	4	4
5	110159	BUMPER, Front Gang	2 2	2 2
7 8	110163 110164	SPACER, Disc	8 20	12 24
_	110166 119912	DISC, 18" Plain (11-7&8) DISC, Notched 18" Dia. (Optional Equipment) .	20	24
9	110160	SPOOL, Bearing	8	8 8
11 12	@	CAP, Upper Bearing	8	8
13 14		LOCKWASHER, 7/16" NUT, 7/16" - 20 Hex. Bearing Cap.	16	16
15		BOLT, 7/16" - 20 x 5" Hex)Upper to Lower Bearing LOCKWASHER, 7/16" Cap to Frame	16 16	16 16
17		NUT, 7/16" - 20 Hex.) FITTING, Lube - Lower Bearing Cap	32	32
10	dm/02 cd	1/4" - 27 x 3/4" Str. (Use 1/8-27 W/110173 Cap	8	8
	87601–58	PLUG, Pipe 1/8 - 27 (Use when Lube Fitting is not Req'd)	AR	AR



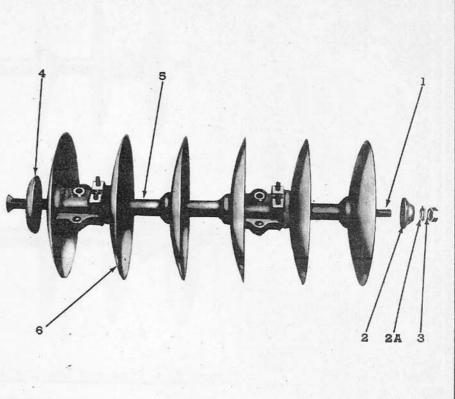


FIG.	PART NO.	QTY. REQ.			
31_			11-12 11-12B	11-13	
122A -34567	110582 110583 110584 110585 110586 110587 110044 110045	BOLT, Gang, Rt. 5' (7/8"-9x28-7/16" Sq.) BOLT, Gang, Lt. 5' (7/8"-9x28-7/16" Sq.) BOLT, Gang, Rt. 6' (7/8"-9x35" Sq.) BOLT, Gang, Lt. 6' (7/8"-9x35" Sq.) BOLT, Gang, Rt. 7' (7/8"-9x41-1/2" Sq.) BOLT, Gang, Lt. 7' (7/8"-9x41-1/2" Sq.) WASHER, Gang Bolt LOCK, Gang Bolt NUT, 7/8 - 9 Heavy Hex R.H. Thread NUT, 7/8 - 9 Heavy Hex L.H. Thread BUMPER, Gang Bolt SPACER, Disc DISC, 16" Plain (11-13&15) DISC, 18" Plain (11-12,12B&14) DISC, Notched 18" (11-12B)	2 2 4 4 2 2 4 8 - 20/10 10.	- 22 - 44224 1244-	- - - 2 2 4 4 2 2 4 16 28 -
8 - 0	110446 110432 110447 110448	SPOOL, Bearing BEARING, Wood, Upper & Lower CAP, Bearing, Lower Right CAP, Bearing, Lower Left	8 16 4 4 4	8 16 4 4	8 16 4 4

	and and the second second second		
FIG.	PART NO.	NAME AND DESCRIPTION	QTY. REQ.
31		GROUP 2-3 - DISC AND BEARING ASSEMBLIES (Cont'd)	11-12 11-12 11-13
11 12 13 14 15 16	110400 110449 110594	ADAPTER FITTING, Lube, 1/8"-27xl-1/2", 45°) Lower Cap CAP, Front Bearing Upper CAP, Rear Bearing Upper BOLT, 7/16 - 20 x 1-7/16" Carr) BOLT, 7/16"- 20 x 1-3/8" Hex) Cap to Lower Cap LOCKWASHER, 7/16") and Hanger NUT, 7/16" - 20 Hex.	11-14 16 4 16 8 24 24
17 18 19 20 21	44736-5 8 110428	BOLT, 7/16" - 20 x 2" Sq) LOCKWASHER, 7/16" NUT, 7/16" - 20 Hex. SPACER, Rear Brg Draft Plate (Flat Washer 1/2") PLATE, Rear Bearing Draft PLATE, Rear Bearing Draft	8 8 4

14 20 13 19 17 17 10 12 12 19 9	Figure 32 - Disc and Bearing Assemblies	2 22		
11 9	rigure Jz - Disc and Dearing Assemblics		-	
	NAME AND DESCRIPTION		Y. REQ.	
15 16		11-59	11-61	
FIG. PART NO.			11-62	11-63
32 111737 - 111738 1 111450 - 111518 2 110044 2A 110045 3 - 4 110589 - 110588 - 110588 - 119912 6 111447 7 111457 - 111747 9 110447 - 110448 10 110400 11 12 110432 13 111476 - 110594 14 15 16 17 18 19 20	BOLT, Gang Right 6' BOLT, Gang Left 6' BOLT, Gang, 6' (7/8"-9x31-3/16"Sq) BOLT, Gang, 7' (7/8"-9x38-7/16"Sq) WASHER, Gang Bolt LOCK, Gang Bolt NUT, 7/8" - 9 Heavy Hex R.H. Thrd) Gang NUT, 7/8" - 9 Heavy Hex L.H. Thrd) Bolt NUT, 3/4" - 10 Hex. BUMPER DISC, Plain 18" DISC, Plain 16" DISC, Notched 18" SPACER, Disc SPOOL, Bearing SPOOL, Bearing CAP, Lower Bearing, Right CAP, Lower Bearing, Right CAP, Lower Bearing Cap FITTING, Lube - 1/8" - 27 x 1-1/32", 45° BEARING, Wood CAP, Upper Bearing BOLT, 7/16" - 12 x 1-1/2" Carr) LOCKWASHER, 7/16" NUT, 7/16" - 20 Hex. BOLT, 7/16" - 20 x 2" Hex LOCKWASHER, 7/16" NUT, 7/16" - 20 x 2" Hex LOCKWASHER, 7/16" NUT, 7/16" - 20 Hex. BOLT, 7/16" - 20 Hex. BOLT, 7/16" - 20 Hex. Hanger NUT, 7/16" - 20 Hex.	- 4 4 4 4 4 4 AR AR AR 8 8 - 4 4 16 16 16 16 16 32	4442244ARAR - 128 - 446168 - 16 16 16 32	2 2 - 4 4 2 2 4 4 - 20 - 8 - 8 4 4 6 16 16 16 16 16 16

PA-5351-D

www.ntractorclub.com

	7 6 4 5	Figure 33 - Hanger, Disc and Bearing Assemblies	
FIG.	PART NO.	NAME AND DESCRIPTION	QTY. REQ.
33 1 2 3 4 5 6 7	111792 111793 112707 111778	GROUP 2-5A - HANGER, DISC AND BEARING ASSEMBLIES (Models 11-85, 86, 87, 93, 98, 99, 102, 132, 133, 134, 143 thru 148) Series "E" and "G" HANGER, Bearing, Left Front & Right Rear HANGER, Bearing, Right Front & Left Rear CAP, Bearing SPOOL, Bearing FITTING, Lube, 1/8" - 27 x 3/4" Str. BOLT, 7/16" - 20 x 5-1/4" Carr) LOCKWASHER, 7/16" NUT, 7/16" - 20 Hex.	4 4 16 8 8
		143 147 145 148 	11 98,132 99,133 102 134
9 10 11 12 13 14 	112494 111770 111771 111772 111773 111774 107653 111777 111782 111781 110967 112517 112483 NLS	BOLT, Gang 5' (15/16" - 12 x 25 Rd) BOLT, Gang 6' (15/16" - 12 x 32-1/8 Rd) 4 - BOLT, Gang 7' (15/16" - 12 x 39-3/8 Rd) - 4 WASHER) LOCK	4 - 4 4 AR AR AR AR 8 2

PA-5351-D STRUT, Short Blade www.ntractorclub.com

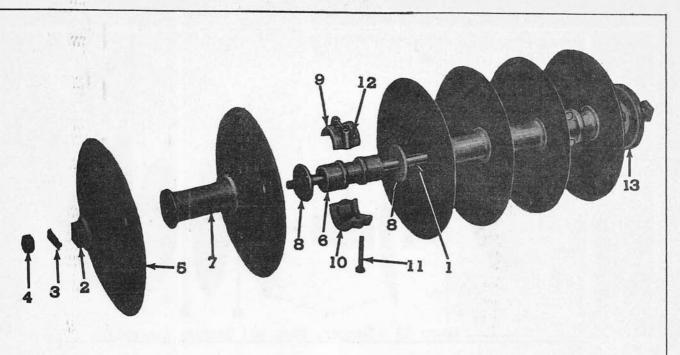


Figure 33A - Disc & Bearing Assemblies

FIG.	PART NO.	NAME AND DESCRIPTION	QTY. REQ.
33A		GROUP 2-5B - NEW STYLE DISC & BEARING ASSEMBLIES Series "E"	132, 3&4
12345	114932 113782 111773 34678–S8	BOLT, Gang, 5 Ft (1 - 8 x 25-3/8)	4
5	111782 110967 112517 112483	DISC, 18" Plain	AR AR AR AR
6 7 8 9 10 11 12	*111498 113736 100529 *111499 *111501 37801&_S8 87901_S8	SPOOL, Bearing SPACER, Disc WASHER, Bearing CAP, Bearing, Top CAP, Bearing, Lower BOLT, 7/16 - 14 x 4 Carr FITTING, Lube, 1/8 - 27 x 3/4 Str	8 4 16 8 8 16 8
13	107653 113781	WASHER, Gang Bolt End 6.5 OD Front, Inner WASHER, Gang Bolt End 4 OD Rear, Outer	2 2
		*When replacing prior Spool and/or Caps, the current parts (111498, 111499 and 111501) must be used as a set.	

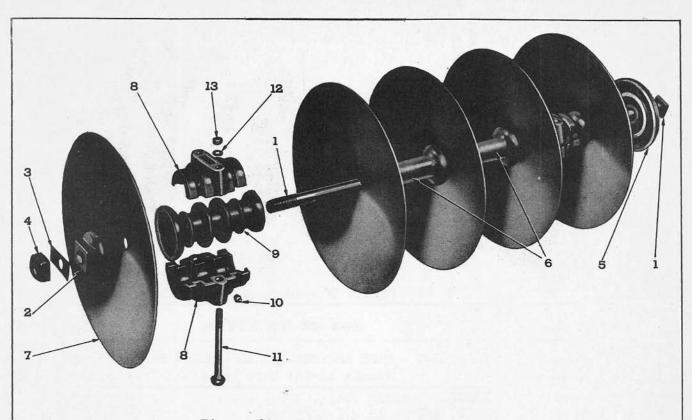


Figure 34 - Disc and Bearing Assemblies

FIG.	PART NO.	NAME AND DESCRIPTION QTY. REQ.					
34		GROVE O (DISC AND DELETING ASSETS	Mod	el No.			
		GROUP 2-6 - DISC AND BEARING ASSEMBLIES Series "F" (Pull Type)	88,105 89,112 113 116		135* 139*		
1	111770	BOLT, Gang, 6' Harrow (15/16"-12x32-1/8")	4	-	2,		
2	111772	BOLT, Gang, 7' Harrow (15/16"-12x39-3/8") WASHER, End)	-	4	-		
3 4	111773 111774	LOCK, Strap) Gang Bolt	4	4	2		
5	107653	BUMPER) Gang Bolt	4 8	4	2 4		
					4		
7	111781	DISC, 16" Dia., Plain DISC, 18" Dia., Plain	AR AR	24	=		
-	110967	DISC, 18" Dia., Notched	AR	-	10		
8	112707	CAP, Bearing	16	16	8		
9	111778	SPOOL, Bearing	8	8	4		
10		FITTING, Lube, 1/8" - 27 x 3/4" Str BOLT, 7/16" - 20 x 5" Carr)	16	16	8		
12 13		LOCKWASHER, 7/16")Caps to Hanger NUT, 7/16" - 20 Hex.	16	16	8		
		* Rear Gangs - Front Gangs Group 2-9					

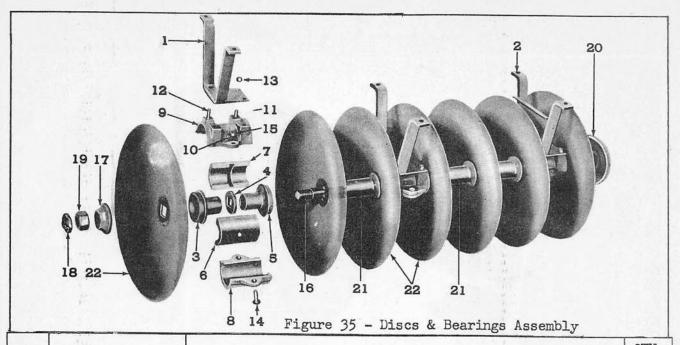
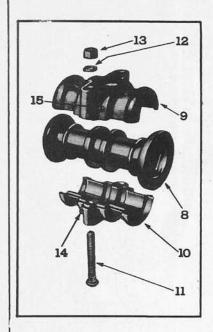


FIG.	PART NO.	NAME AND DESCRIPTION	QTY. REQ.
35	349	GROUP 2-7 - DISC AND BEARING ASSEMBLY - Series "H"	
		Models 11-153 thru 167 (Pull Type)	
1	113093	HANGER, Bearing (WA)	12
-		BOLT, 1/2" - 13 x 1-1/2" Hex)	34
-		BOLT, 1/2" - 13 x 1-3/4" Hex) Hangers to Frames	6
-	1	NUT, 1/2" - 13 Elastic Stop)	40
3	113122	SPOOL, Bearing (Thrust Half)	12
4	113123	RING, Thrust	12
5	113124	SPOOL, Bearing (Non-Thrust Half)	12
6	113125	BEARING, Top (Wood)	12
7	110432	BEARING, Bottom (Wood)	12
8	113127	CAP, Bearing, Lower	12
9	113126	CAP, Bearing, Upper	12
10		FITTING, 1/8" - 27 x 1-1/4" Str Lube - Upper Cap	12
11		BOLT, 7/16" - 20 x 1-1/2" Sq)	24
12	THE STREET	BOLT, 7/16" - 20 x 2 Sq.) Caps to Hangers	24
13		MIT 7/76" - 20 Flastic Ston)	48
14	4	BOLT, 7/16" - 20 x 1-1/2" Carr) Upper to Lower Cap	18
15		NUT, 7/16" - 20 Elastic Stop) opper to Lower cap	10
	113160	SCRAPER, Bearing, Rear	6
		BOLT, 7/16" - 20 x 1-3/4" Carr Scrapers	6
16	113142	BOLT, Gang, 9' (1-1/8" Sq) (153-157)	4
	113143	BULT, Gang, 10' (1-1/8" Sq) (158-162)	4
	113144	BOLT, Gang, 11' (1-1/8" Sq) (163-167)	4
17	113128	WASHER)	
18	113052	NUT, 1-1/8" - 7 Pal.) Gang Bolt	4
19	113163	NUT, 1-5/32" - 7 Hex)	
20	113121	BUMPER	4
21 22	115070	SPACER, Disc.	AR
	113162	DISC, 16" Plain (1-3/16" Sq Hole)	AR
	119931	DISC, 18" Plain (1-3/16" Sq Hole)	AR
	111049	DISC, 20" Plain (1-3/16" Sq Hole)	AR
	113161	DISC, 18" Notched (1-3/16" Sq Hole)	AR
	113657	DISC, 20" Notched (1-3/16" Sq Hole)	AR
PA	-5351-D	December 1	7, 1965

www.ntractorclub.com



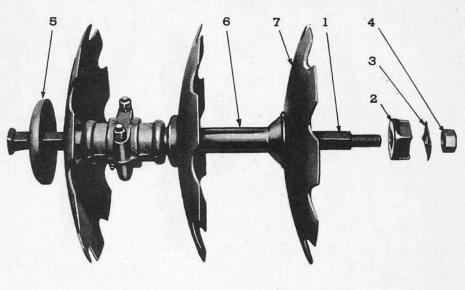
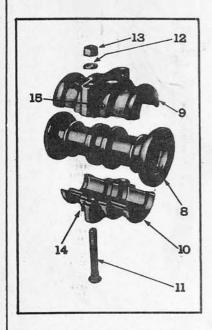


	Figure	36 -	Disc	and	Bearing	Assemblies
--	--------	------	------	-----	---------	------------

1	**************************************	rigure 30 - Disc and Bearing Assemblies		
FIG.	PART NO.	NAME AND DESCRIPTION	QTY.	REQ.
36 1 2 3 4 5 6 7 7 - 8 8 - 9 9	110945 110947 110948 110946 111046 113657 110950 112627 111044* 110968** 112272 111042* 110969**	NAME AND DESCRIPTION GROUP 2-8 - DISC AND BEARING ASSEMBLIES REVERSIBLE BUSH AND BOG BOLT, Gang (1-1/8" - 7 x 31-7/8" Sq) WASHER) LOCK) Gang Bolt NUT, 1-1/8" - 7 Hex) BUMPER SPACER, Disc DISC, 20" Notched (11-34,140) DISC, 22" Notched (11-36,141) DISC, 24" Notched (11-142) SPOOL, Bearing SPOOL, Bearing SPOOL, Bearing CAP, Upper Bearing CAP, Upper Bearing	11-34 11-36 2 2 2 2 2 8 8 - 4	L1-140 L1-141
10 10 11	111043* 110990** 112273	CAP, Lower Bearing	4 - 8	8 8
12 13 14 15		NUT, 5/8" - 11 Hex.) FITTING, Lube - 1/8" - 27 x 7/8", 90° FITTING, Lube - 1/8" - 27 x 1-1/32", 45°	2 2	8 -
		* Prior to (11-34 Serial No. 5760 ** After (11-36 Serial No. 3268		



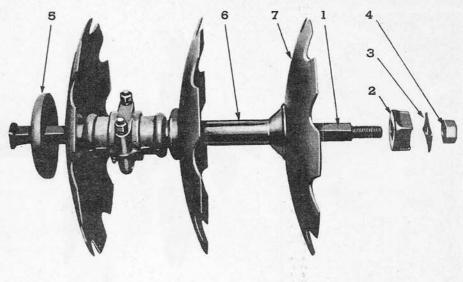


FIG.	PART NO.	NAME AND DESCRIPTION	QTY. REQ.			
1 2 3 4 - 5 6 7 7 7 8 - 9 - 10	110945 110947 110948 112590 110946 111046 113657 110950 112627 110968 111044 111042 110969 111043 110990	GROUP 2-9A - DISC AND BEARING ASSEMBLIES	721-III 2 2 2 - 2 - 8 8 4 - 1 4 - 4	%681-11 2 2 1228 - 1 44 - 4 -	151-11 4 4 - 446 88 - 8 -	
11 12 13 14 15	194 194 194 195	BOLT, 5/8" - 18 x 5 Carr) LOCKWASHER, 5/8")Upr to Lwr Cap NUT, 5/8" - 18 Hex.) FITTING, Lube - 1/8" - 27 x 7/8", 90° FITTING, Lube - 1/8" - 27 x 1-3/8", 67-1/2°	8 2 2 2	8 - 4	16	

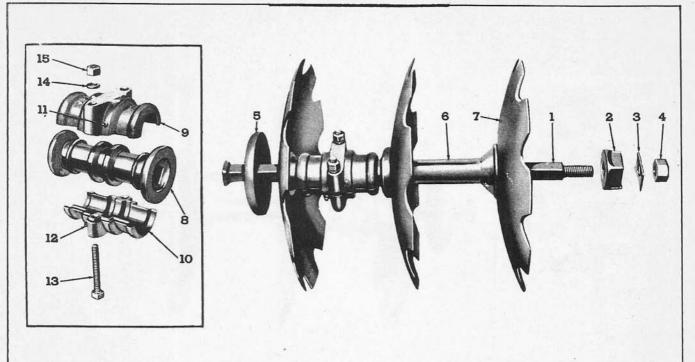
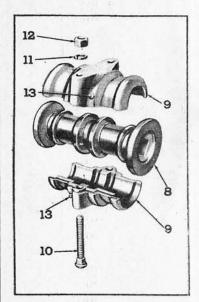


Figure 37A - Discs Fold-Over									
FIG.	PART NO.	NAME AND DESCRIPTION	QUANT	ITY RE	QUIRED				
37A:		GROUP 2-9B - DISC & BEARING ASSY'S FOR FOLD-OVER HARROWS	11-212		11-214 11-215	11-216			
- 1 - 2 - 3 - 4 56 7 - 8 - 9 10 12 13 - 14 15	111770 111771 110945 113362 110947 111772 110948 111773 111774 107653 110946 111046 111777 110967 113657 111778 111044 112707 111042 111043	BOLT, Gang 6Ft(15/16-12x32-1/8 Rd) BOLT, Gang 7Ft(15/16-12x39-3/8 Rd) BOLT, Gang 6Ft(1-1/8-7x31-7/8 Sq.) BOLT, Gang 7Ft(1-1/8-7x41 Sq.) WASHER WASHER, Rear LOCK LOCK, Rear NUT, 1-1/8 - 7 Hex NUT, 15/16 - 12 BUMPER, Front SPACER, Disc - Front SPACER, Disc - Front SPACER, Disc - Rear DISC, 18" Notched - Rear DISC, 20" Notched SPOOL, Bearing - Rear SPOOL, Bearing - Front CAP, Bearing CAP, Upper Bearing CAP, Lower Bearing FITTING, Lube, 1/8-27x1-1/32, 45°Cap FITTING, Lube, 1/8-27x3/4 Str - Cap BOLT, 5/8-11x5-1/2 Sq) WASHER, 5/8 Flat) Upper to LOCKWASHER, 5/8) Lower Cap NUT, 5/8 - 11 Hex.	2-2-22222222240844844488	4-4-4-16-8-888- 16	-2-222222246204484448 8				



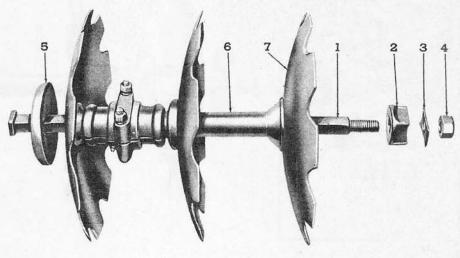


Figure 37B - Discs - Bush & Bog Harrows

FIG.	PART NO.	NAME AND DESCRIPTION GROUP 2-9C - DISC AND BEARING ASSEMBLIES BUSH AND BOG HARROWS							
37B									
1 2	113362 110947	BOLT, Gang (1-1/8" - 7 x 41 Sq)	2						
3 4	110948	LOCK) Gang Bolt	2						
5	110946 111046	BUMPER	2 4						
7 - 8 9	113657 110950 112627 112272 112273	DISC, 20" Notched (11-221) DISC, 22" Notched (11-222) DISC, 24" Notched (11-223) SPOOL, Bearing CAP, Bearing, Upper & Lower BOLT, 5/8" - 11 x 6-1/2 Carr)	10 10 10 4 8						
11 12	We We	LOCKWASHER, 5/8") Upper to Lower Cap NUT, 5/8" - 11 Hex	8						
13		FITTING, Lube - 1/8" - 27 x 3/4 Str	0						

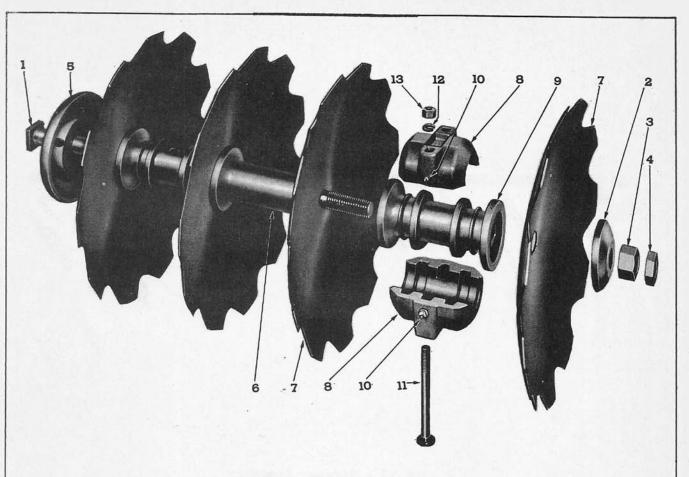


Figure 38 - Disc and Bearing Assemblies

FIG.	PART NO. NAME AND DESCRIPTION					
38		GEOUP 2-10 - DISC AND BEARING ASSEMBLIES BUSH AND BOG (Lift Type)	RE 11-1 11-1			
1 2 3 4 5 6	112589 112594 112595 112596 112590 112593	BOLT, Gang (1-3/8" - 6 x 32-3/8" Rd) WASHER NUT, 1-3/8" - 6 Hex) Gang Bolt NUT, 1-3/8" - 6 Jam) BUMPER SPACER, Disc	2 2 2 2 2			
7 8 9 10	112097 112098 112099 112592 112591	DISC, 20" Notched (11-125) DISC, 22" Notched (11-126) DISC, 24" Notched (11-127) CAP, Bearing SPOOL, Bearing FITTING, Lube, 1/8" - 27 x 3/4" Str.	8 8 8			
11 12 13		BOLT, 5/8" - 11 x 6-1/2" Carr) LOCKWASHER, 5/8" NUT, 5/8" - 11 Hex. Caps to Frame	8			

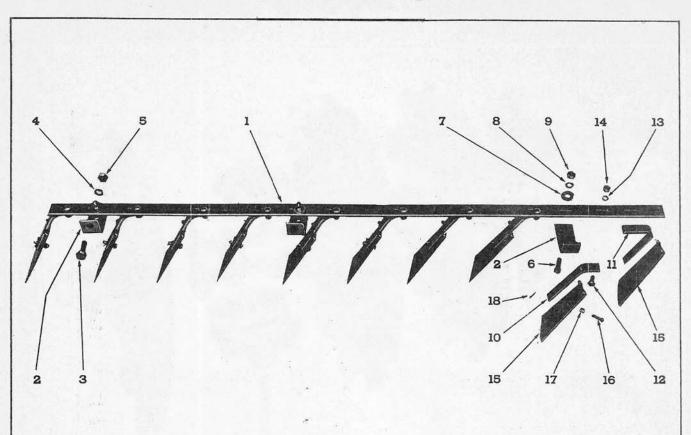


Figure 39 - Scraper Assembly

FIG.	PART NO.	O. NAME AND DESCRIPTION					
39		GROUP 3-1 SCRAPER ASSEMBLIES SERIES "A" (LIFT TYPE) SINGLE DISC	11-1	REQ.			
-	NLS	RAIL, Disc Scraper, Right	1	1			
1	NLS	RAIL, Disc Scraper, Left	1	1			
2	110061	BRACKET, Disc Scraper Angle to Crossmember	6	8			
3		BOLT, 1/2 - 13 x 1-1/2 Hex Hd) Bracket					
		LOCKWASHER, 1/2) to	6	8			
5		NUT, 1/2 - 13 Hex Crossmember					
5 6		BOLT, 7/16 - 14 x 1-1/2 Hex Hd)	1 130				
7		WASHER, 7/16 Flat (U.S.) Bracket					
8		LOCKWASHER, 7/16) to Frame	6	8			
7 8 9 10		NUT, 7/16 - 14 Hex)					
10	110063	ARM, Scraper Blade	18	22			
11	110068	ARM, Scraper Blade (End)	2	2			
12		BOLT, 1/2 - 13 x 1-1/2 Hex Hd)					
13		LOCKWASHER, 1/2) Arm to Frame	20	24			
14	W	NUT, 1/2 - 13 Hex	1	~~			
	110064	BLADE, Scraper, Right	10	12			
15			10	12			
12	110310	BLADE, Scraper, Left	20	24			
16	3300//	PIN, Retaining 5/16 x 1-5/16 Rd. Hd. Drilled .		1 1 1 2 2 2 2 2 2			
17	110066	SPRING, Blade Tension	20	24			
18		COTTER PIN, 1/8 x 1-1/2	20	24			

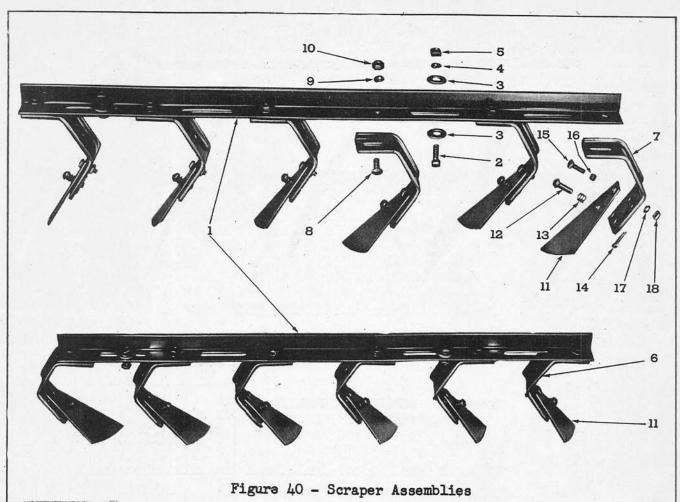


FIG.	PART NO.	NAME AND DESCRIPTION	QTY.	REQ.
40		GROUP 3-2 SCRAPER ASSEMBLIES - SERIES "B"	11-5 11-7	11-6
1 2 3 4 5 6	NLS	RAIL, Scraper - 6' & 7' BOLT, 3/8 - 24 x 1-1/4 Hex Hd) WASHER, 3/8 Flat (U.S.) Rail to LOCKWASHER, 3/8 Frame NUT, 3/8 - 24 Hex	4 8 16 8 8	4 8 16 8
6 7 8 9	110192 NLS	BRACKET, Scraper, Right Front & Left Rear BRACKET, Scraper, Left Front & Right Rear BOLT, 7/16 - 14 x 1" Carr.)	10	12
10	NLS	LOCKWASHER, 7/16) Bracket to Rail NUT, 7/16 - 14 Hex)	20	24
12		BLADE, Scraper	20	24
12 13 14 15	110196	SPRING) to COTTER PIN, 3/16 x 1) Bracket BOLT, 5/16 - 24 x 1 Hex Hd)	20	24
16 17 18	110197	SPACER) Blade to LOCKWASHER, 5/16) Bracket NUT, 5/16 - 24 Hex)	20	24

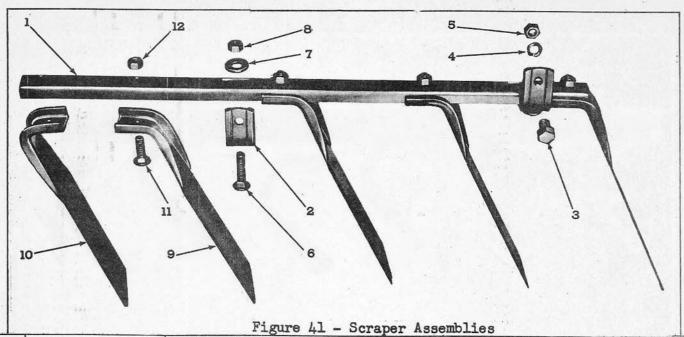


FIG. PART NO. NAME AND DESCRIPTION QUANTITY REQUIRED SERIES SERIES SERIES SERIES "C" II CIII IIGII nHn GROUP 3-3 SCRAPER ASSEMBLIES 1-61,62 SERIES "C", "D", "G", 11-150 AND "H" 112493 RAIL, Scraper 5' 111783 RAIL, Scraper 6' 8 8 8 8 111784 8 RAIL, Scraper 7' 8 8 1 NLS RAIL, Scraper 9! 8 113593 RAIL. Scraper 10' 113591 RAIL, Scraper 11' 8 AR AR AR 111785 # CAP, Scraper Rail 2. 106275 # BRACKET, Scraper Rail 8 8 8 HANGER, Scraper Rail . . 111455 8 8 113044 HANGER, Scraper Rail . . 8 8 8 8 BOLT, 7/16 x 20 x 1 Carr.) Hanger 345678 LOCKWASHER, 7/16 NUT, 7/16 - 20 Hex 8 8 8 8 8 8 8 Frame 8 8 8 BOLT, 7/16 - 20 x 2 Carr.) Rail WASHER, 7/16 Flat NUT, 7/16 - 20 Hex) Hanger 8 8 8 8 8 8 8 8 8 8 10 12 12 12 9 111786 BLADE, Reg. Right 8 10 12 8 10 8 8 8 10 12 8 10 8 8 10 12 12 12 BLADE, Reg. Left . . 111787 110361 2/2 2 2 2 2 2 2 2 10 BLADE, Spec. Right . . 2 2 2 2 2 2 2 2 2 2 111789 BLADE, Spec. Left . BOLT, 7/16 - 20 x 1-1/2 Carr.)Blade 11 20 24 12 NUT, 7/16 - 20 Hex)to 28 20 24 20 20 24 28 28 28 Rail # When replacing prior bracket or hangers 106275 & cap 111785 must

be used in sets.

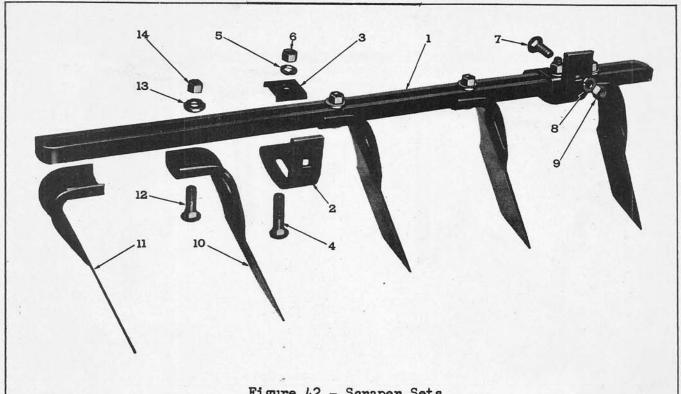


Figure 42 - Scraper Sets

FIG.	PART NO.	NAME AND DESCRIPTION	QIY. REQ.
42		GROUP 3-4 SCRAPER SETS - SERIES "E" AND "F"	11-108
1 2	112493 106275	RAIL, Scraper 5'	8
3	111785	CAP, Scraper Rail	8
4 5. 6 7	302327-S8 34808-S7 34670-S8 302365-S8	BOLT, 7/16 - 14 x 2 Carr.) LOCKWASHER, 7/16) Bracket & Cap to Rail NUT, 7/16 - 14 Hex) BOLT, 7/16 - 14 x 1-1/4 Carr.)	8
8 9	34808-S7 34670-S8	LOCKWASHER, 7/16) Bracket to Hangers NUT, 7/16 - 14 Hex	8
-	111786	BLADE, Scraper, Regular, Right	6
10	111787	BLADE, Scraper, Regular, Left	6 2 2
12	111789 302323-58	BLADE, Scraper, Special, Right	2
13 14	131033 34670-S8	WASHER, 7/16 Flat (U.S.)) Blade to Scraper Rail NUT, 7/16 - 14 Hex)	16

PA-5351-D

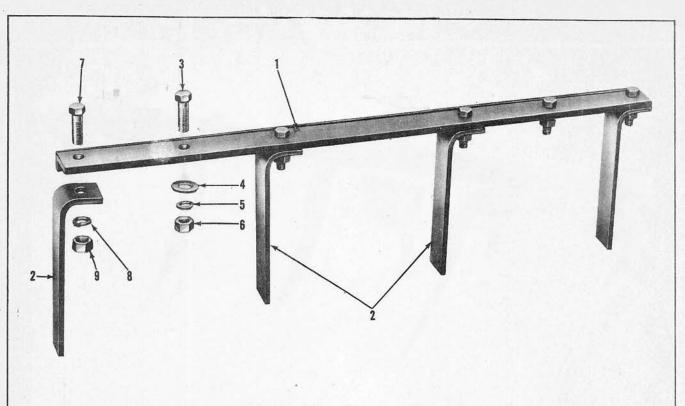


Figure 43 - Scraper Sets

				-
FIG.	PART NO.	NAME AND DESCRIPTION	QTY.	REQ.
43		GROUP 3-5 SCRAPER SETS - FOLD-OVER HARROWS	11-136	11-152
		Model 11-136 For use on Models 11-135 thru 11-139		
		Model 11-152 For use on Model 11-151		
1	112907 NLS	FRAME, Scraper, Front (Welded Assembly)	2	4
2	112903	FRAME, Scraper, Rear (Welded Assembly)	2	-7
3	112,70)	BLADE, Scraper BOLT, 7/16 - 14 x 1-1/2 Hex Hd)	18	16
2 3 4 5 6		WASHER, 7/16 - Flat) Frames to Harrow LOCKWASHER, 7/16) NUT, 7/16 - 14 Hex)	8	8
7		BOLT, 7/16 - 14 x 1-1/2 Hex Hd)		
8 9		LOCKWASHER, 7/16) Blades to Scraper NUT, 7/16 - 14 Hex) Frames	18	16
		, , , , , , , , , , , , , , , , , , , ,		

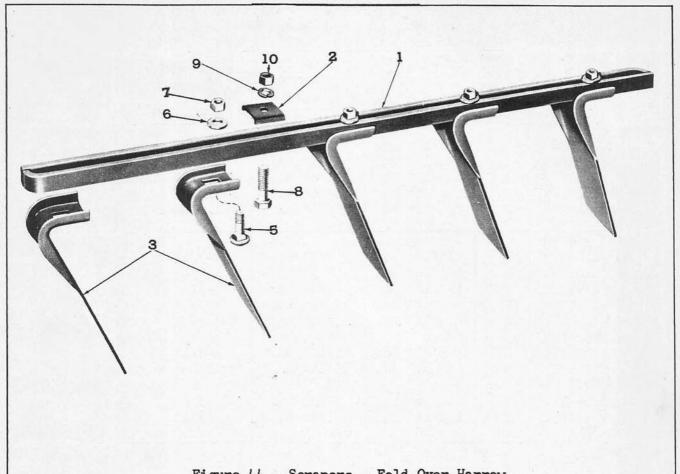


Figure 44 - Scrapers - Fold-Over Harrow

FIG.	PART NO. NAME AND DESCRIPTION				RE	Q.
44		GROUP 3-6 SCRAPER SETS FOLD-OVER HARROWS	11-217	11-218	11-219	
		11-217 Scraper Set for use on Model 11-212 11-218 Scraper Set for use on Model 11-213 11-219 Scraper Set for use on Models 11-214,215 11-220 Scraper Set for use on Model 11-216				
1 - 2 - 3 5 6 7 8 9	111783 111784 111785 111789 111788	RAIL, Scraper 6' RAIL, Scraper 7' CAP, Scraper Rail BLADE, Scraper, Left BLADE, Scraper, Right BOLT, 7/16 - 14 x 1-1/2 Carr) WASHER, 7/16 Flat NUT, 7/16 - 14 Hex BOLT, 7/16 - 14 x 2 Hex Hd) LOCKWASHER, 7/16 NUT, 7/16 - 14 Hex NUT, 7/16 - 14 Hex	18	- 8 8 8 16 16	8 8 11 12 22 22 22	10 20 20 20

GROUP 4 DISC REFERENCE CHART

DISC SIZE	PART NO	TYPE	CENTER HOLE SIZE	GANG BOLT SIZE	CONCAVITY	THICKNESS AND GAUGE
16"	110588 110164 113162 111781 114871	P P P P	15/16" Sq. 1-1/16" Sq. 1-3/16" Sq. 1" Rd. 1" Rd.	7/8" Sq. 1" Sq. 1-1/8" Sq. 15/16" Rd. 15/16" Rd.	1-1/2" 1-1/2" 1-9/16" 1-11/32" Full-Concavity	.120 (11 Ga.) .109 (12 Ga.) .109 (12 Ga.) .120 (11 Ga.) .120 (11 Ga.)
18"	110589 110166 119931 111782 114872	P P P	15/16" Sq. 1-1/16" Sq. 1-3/16" Sq. 1" Rd. 1" Rd.	7/8" Sq. 1" Sq. 1-1/8" Sq. 15/16" Rd. 15/16" Rd.	1-3/4" 1-3/4" 1-3/4" 1-3/4" Full-Concavity	.120 (11 Ga.) .120 (11 Ga.) .120 (11 Ga.) .120 (11 Ga.) .120 (11 Ga.)
	110967 114870	N N	l" Rd. l" Rd.	15/16" Rd. 15/16" Rd.	1-3/4" Full-Concavity	.120 (11 Ga.)
	119912 113161	N N	1-1/16" Sq. 1-3/16" Sq.	7/8" Sq. 1-1/8" Sq.	1-3/4" 1-3/4"	.134 (10 Ga.)
20"	112517 114822	P P	1" Rd. 1" Rd.	15/16" Rd. 15/16" Rd.	2-1/4" Full-Concavity	.148 (9 Ga.)
	112483 111997			2-1/4" Full-Concavity	.148 (9 Ga.)	
	113657 111049 112097	N P N	1-3/16" Sq. 1-3/16" Sq. 1-7/16" Rd.	1-1/8" Sq. 1-1/8" Sq. 1-3/8" Rd.	2" 2" 2"	.148 (9 Ga.) .134 (10 Ga.) .148 (9 Ga.)
22"	110950 112098	N N	1-3/16" Sq. 1-7/16" Rd.	1-1/8" Sq. 1-3/8" Rd.	2-1/2" 2-1/2"	.165 (8 Ga.)
24"	112627 112099	N N	1-3/16" Sq. 1-7/16" Rd.	1-1/8" Sq. 1-3/8" Rd.	3-1/4" 3-1/4	3/16" 3/16"

N - Notched

NUMERICAL INDEX

	NOMERICA	L INDE		
PART NO.	PART NAME PAGE NO.	PART NO.	PART NAME	PAGE NO.
9N-508-B 9N-573-B 2N-608 100529 103028 103283 103497 103880 105107 106275 107653 109422 110016 110020 110021 110022 110023 110026 110031 110032	PART NAME PAGE NO. Anchor 40 Chain 40 Linch Pin & Ring 23,39,40 Washer 64 Spacer 37 Pin 33,45 Pin 21 Bolt 39 Bracket 74,75 Bumper 63,64,65,69 Decal 51 Lock 21 Seat 21 Rod 21 Bolt 21 Spring 21 Bolt 58 Bumper 58	PART NO. 110211 110223 110226 110227 110229 110247 110255 110272 110310 110329 110360 110361 110383 110386 110396 110398 110400 110402 110409	Plate Spindle Rod Rod Crank Hitch Drawbar Plate & Tube Blade Jack Clevis Blade Yoke Post Strap Bushing Adapter Bar Arm Brace	25
110033 110037 110038 110039 110044 110045 110061 110063	Spacer 58,60 Spool 58 Bearing 58 Cap 58 Washer 58,60,62 Lock 58,60,62 Bracket 72 Arm 72	110413 110423 110428 110432 110436 110438 110439	Brace Crossmember Plate Bearing Arm Crossmember Bushing Bumper	
110064 110068 110099 110101 110114 110115 110121 110132 110134	Blade 72 Spring 72 Arm 72 Bearing 23 Bar & Chain 23 Strap 37 Bracket 37,45 Frame 23 Lifter 23 Drawbar 25	110445 110446 110447 110448 110449 110454 110503 110514 110523	Plate Spool Cap Cap Cap Bolt Screw Brace Rack Yoke	60 60,62 60,62 61 58 33 58
110154 110157 110158 110159 110160 110163 110164 110166	Plate 25 Bolt 59 Bolt 59 Bumper 59 Spool 59 Spacer 59 Disc 59,78 Disc 59,78 Washer 59 Plate 25 Bracket 73 Spring 73 Spacer 73 Spacer 73	110525 110526 110534 110538 110559 110574 110582 110583 110584 110585 110586 110587 110588	Drawbar Shoe Filler Frame Hanger Crossmember Bolt Bolt Bolt Bolt Bolt Bolt Bolt	

	INDEX	NDEX (Cont'd)										
PART NO.	PAR	TN	AME	4.3	PAGE NO	. PART NO	o. 140%	PART	NAME		F	PAGE NO.
110589	Disc			58	8.60.62	78 111773	Lock			50	63 6	4,65,69
110594	Cap				61	62 111774		• •		275	6	3,65,69
110596	Reach		. 1	25.5	,	29 111777		er.			. 6	3,65,69
110619	Guide .		mig	1,20		29 111778	Space			•	. 6	3,65,69
110622	Channel		•			31 111781	Disc		• • •		. 6	3,65,78
110623	Clevis					29 111782				• •	62 6	4,65,78
110625	Hanger .					29 111783			•	• •	ن و رد	. 74,77
110627	Hanger .					29 111784	Rail	•	• • •	• •	• •	. 74,77
110831	Spacer	•	• •		• • • •	33 111785	Can	•	• • •		• • •	4,75,77
110922	Bracket .	•			• • •	111786	Blad	Α .			•	. 74,75
110945	Bolt .	•	• •		67 68		Blad	е.		• •	• •	. 74,75
110946	Bumper	•			7 68 60 1	70 111788	Blad	е .		• •		. 75,77
110947	Washer	•		6'	7 68 60 '	70 111789	Blad	e .	• • •		7	4,75,77
110948	Lock .	•	• •	6'	7 60 60 '	-	Hano	er .		• •	• (63
110950	Disc	•	• •	0	67 68	0						
110952	Lock	•		• • • •	. 07,00,	111810						
110950	Disc	•	• •	• • • •	• • • ;	78 111813	Brac	ket.				37
110967	Disc	•	•	63 6	65 60							
110968	Spool			. 0,00	67	8 111822	Hous	ing				37
110969	Cap				67,6	8 111834		er				37
110990	Cap				67 6			nin		• •		49
111042	Cap				67.68	69 111997	Disc	Pari		• •		78
111043	Cap				67.68	69 112091	Guid					51
111044	Spool				67.68.6	69 112097	Disc		• • •			. 71,78
111046	Spacer .			. 6'	7.68.69.	70 112098	Disc		• • •	• •		. 71,78
111049	Disc				66.	78 112099	Disc		• • •			. 71,78
111085						7 112160	Stir	rup &	Brace	•	• •	51
111442						34 112163			Brace			
111447						2 112230						
111450	Bolt					2 112241	Brac	е.				51
111455	Hanger .					14 112242						. 51,52
111457	Spool					2 112257	Gang					51
111476	Cap					2 112269						
111498	Spool					4 112271	Arm					51
111499	Cap					4 112272	Spoo	1 .				. 67,70
111501	Cap					4 112273	Cap					. 67,70
111518	Bolt					2 112342	Lug					43
111519	Bushing .						Stab	ilize:	r			39
111528	Eye Bolt					3 112346		ue .			0 0	39
111530						3 112356	Stra	р.				43
111610						8 112358	Stra	р.				43
111611						8 112359	Stra	р.				43
111612						8 112360	Stra	р.				43
111613						8 112361	Stra					43
111731	Bearing .					3 112364	Bar					39
111737	Bolt					2 112365	Bar					39
111738						2 112375	Hang	er.				43
111747	Spool					2 112380	Plat	е.				43
111770						THE STATE OF THE S	Pin				. 2	3,39,43
111771					63,65,6		Pin					39
111772	Washer .				1- 1- 1		Stra	р.				43

NUMERICAL INDEX (Cont'd)

		- 1	AOWE	RICAL !!	ADEX (C	Cont'd)	
PART NO.	PART	NAMI		PAGE NO.	PART NO.	PART NAME	PAGE NO.
112404	Knuckle .			37	112783	Plate	37
112405	Yoke Assy			37	112792	Plate	37
112406				37	112793	Strut	37
112407				37	112794	Strut	
112408				37	112795	Strut	
112422				37	112796	Strut	
112423				37	112797	Strut	
112440	Link			43	112806	Link	
112441				43	112807	Strut	
112443				40	112808	Strut	
112446	Link .			40	112830		
112447				43	112903	Blade	
112448				39	112907		
112450				40	112914		
112459				23,39,40	112915		
112460	Yoke	• • •		40	112916	Hinge	
112462	Guide	• • •		40	112917	Hinge	
112463				39		Bracket	. 51,52,54
112466				39	112936	Strap	54
112483					CART CONTROL OF THE PROPERTY.	Bar	
112485				. 63,64,78	112977	Bracket	
112489				39	112982	Shaft	
112490					112983	Wheel	45
112491				43	112987	Yoke	
112493				74,75	112991	Angle	
112494	Rol+			63	113005 113008	Angle	
112496				43	113009	Angle	
112499				43	113018	Angle	
112500				43	113019	Retainer	
112501				43	113020	Brace	
112502				40	113020	Brace	
112517				. 63,64,78	113021	Angle	
112524				40		Angle	
112525					113024	Angle	
112550	1 0	-		40	113025	Brace	45
112552	Cam				113027	Support	46
				40	113028	Support	
112586				52,53,54,55	113029	Support	100
112589	Bolt			71	113030	Bushing	
112590				68,71	113031	Washer	
112591	Spool				113032	Lock	45
112592	Cap				113033	Pin	45
112593	TOTAL PROPERTY OF THE PROPERTY			The same of the sa	113034	Bar	45
	Washer .				113036	Bar	
	Nut				113044	Hanger	
	Nut				113052	Nut	
				7,68,70,78	113062	Bushing	
112691				39	113073	Retainer	
112693				39	113074	Retainer	
112694				39	113075	Retainer	
112707				. 63,65,69	113093	Hanger	
112779	Strut			37	113107	Pin	49

NUMERICAL INDEX (Cont'd)

PART	NO. P.	AR	т	NA	MI	3			P	AG	E	N	o.	PART NO.	PART NAME PAGE NO.
113108	Carrier												+9	113554	Pin 55
113110	Shield											. 1	+9	113575	Bolt 56
113113	Wheel .													113591	Rail 74
113114	Sleeve											. 1	+9	113593	Rail 74
113115	Bearing											. 1	+9	113657	Disc 66,67,68,69,70,78
113116	Washer											. 1	49	113710	Decal 29.43
113117	Washer											. 1	49	113713	Decal 21,23,33,46,49,52,54
113118	Spindle											. 1	49	113734	Block 51
113121	Bumper											. (66	113735	Saddle 51
113122	Spool .											. (66	113736	Spacer 64
113123	Ring .											, (66	113781	Washer 64
113124														113782	Washer 64
113125	Bearing											, (66	114822	Disc 78
113126															Disc 78
113127														114871	Disc 78
113128	Washer											. (66	114872	Disc 78
113142	Bolt .													114932	Bolt 64
113143														115070	Spacer 66
113144														119912	Disc 59,60,62,78
113160	Scraper									.0			66	119931	Disc 66,78
113161															Pin 37,45
113162														131033	Washer 40,75
113163															U-Bolt 43
113338															Pin 49
113339															Bracket 40
113362															Bearing 27
113497														230044	Pin 40
113514														231254	Bracket 40
113519															Retainer 39
113520	Bracket												55	303942	Pin 53,56
113530	Strap .												56	354433-S8	Washer 56
113536														378018-58	Bolt 64
113553	Support			•		•	•	•	•			•	56		

This catalog supersedes: PA-5351-C dated January, 1955; PA-5351-Cl dated December, 1955; PA-6891 Insert dated July, 1958.